

Report of the Comptroller and Auditor General of India General and Social Sector for the year ended March 2018



लोकहितार्थ सत्यनिष्ठा Dedicated to Truth in Public Interest



Government of Odisha *Report No.3 of the year 2020*

Report of the Comptroller and Auditor General of India

General and Social Sector

for the year ended March 2018

Government of Odisha

Report No.3 of the year 2020

TABLE OF CONTENTS

	Reference				
	Para	Page			
Preface		iii			
Chapter I: Overview of General and Social	Sector				
Introduction	1.1	1			
Profile of the General and Social Sector and Audit	1.2	1-2			
Universe					
Authority for audit	1.3	2-3			
Planning and conduct of audit	1.4	3			
Lack of response of Government to audit	1.5	3-5			
Response of the Departments to Draft Audit Paragraphs	1.6	5			
Follow-up on Audit Reports	1.7	6			
Chapter II : Compliance Audit					
Planning and Convergence Departmen	nt				
Development by Western Odisha Development Council	2.1	7-25			
(WODC)					
Science & Technology Department, Energy Department	nt & H	ousing and			
Urban Development Department		Ī			
Development and popularisation of Renewable Energy	2.2	25-40			
in the State					
Electronics and Information Technology Dep					
Development of Infocity-II-IT-SEZ	2.3	40-43			
Loss due to non-realisation of dues from the tenants	2.4	44			
Undue favour of ₹ 2.32 crore to vendor in payment of	2.5	45-46			
license fee					
Rural Development Department					
Non-recovery of penalty/ liquidated damages	2.6	46-47			
Unfruitful expenditure of ₹ 5.31 crore	2.7	47-49			
Panchayati Raj & Drinking Water Department					
Misappropriation of Government money	2.8	49-51			
Misappropriation of fund by GP officials	2.9	51-52			
Misappropriation of ₹ 2.79 lakh in disbursement of Old	2.10	52-53			
Age Pension					

	Appendices		
Appendix No.	Subject	Paragraph	Page
1.1	Statement showing Audit jurisdiction of AG (General & Social Sector Audit), Odisha	1.2	55
1.2	Statement showing Department-wise and year-wise break-up of the outstanding IRs and Paragraphs up to June 2018	1.5.1	56-57
1.3	Statement showing Analysis of outstanding paragraphs on serious irregularities	1.5.1	58-59
1.4	Statement showing Non production of records / vouchers.	1.5.2	60
1.5	Statement showing significant recommendations of PAC against which Action Taken Notes were awaited from Departments	1.7	61-63
2.1.1	Statement showing details of completed projects not utilised for intended purpose	2.1.5.4 (b)	64-65
2.2.1	Statement showing achievements in off- grid solar application	2.2.6	66
2.4.1	Statement showing 26 companies vacated the premises without clearing the dues	2.4	67-68
2.6.1	Statement showing penalty recoverable due to termination of contracts and extra liability involved in re-awarding the works	2.6	69-71
2.10.1	Statement showing list of dead beneficiaries in 72 villages under 19 GPs of nine Panchayat Samitis who were paid Old Age Pension posthumously	2.10	72-86
	Glossary		87-88

Preface

This Report for the year ended March 2018 has been prepared for submission to the Governor of Odisha under Article 151 of the Constitution of India for being laid before the State Legislature.

The Report contains significant results of the Compliance Audits of the Departments of Planning & Convergence, Science & Technology, Energy, Housing & Urban Development, Electronics & Information Technology, Rural Development and Panchayati Raj & Drinking Water.

The instances mentioned in this Report are those, which came to notice in the course of test audit for the period 2017-18 as well as those which came to notice in earlier years, but could not be reported in the previous Audit Reports. Instances relating to the period subsequent to 2017-18 have also been included, wherever necessary.

The audit has been conducted in conformity with the Auditing Standards issued by the Comptroller and Auditor General of India.

Chapter I

Overview of General and Social Sector

Chapter I: Overview of General and Social Sector

1.1 Introduction

This Report covers matters arising out of the audit of State Government Departments and Autonomous Bodies under the General and Social Sectors. The primary purpose of this Report is to bring to the notice of the Legislature the important results of audit. The findings of audit are expected to enable the Executive to take corrective action as also to frame policies and directives that will lead to improved financial management of the organisations contributing to better governance.

The Report has been organised in two chapters as under:

- Chapter I contains the Profile of the General and Social Sector with a brief analysis of the expenditure of the Departments under the General and Social Sectors for the last five years, the authority for audit, audit jurisdiction, planning and conduct of audit, response of the Government to various audit products, namely Inspection reports, Draft Paragraphs, etc., and follow up action on Audit Reports.
- Chapter II contains significant observations arising out of Compliance Audit of various Departments and their functionaries and includes Compliance Audit of "Development by Western Odisha Development Council" and "Development and popularisation of Renewable Energy in the State".

1.2 Profile of the General and Social Sector and Audit Universe

As per the Budget Publication, the Government of Odisha releases 42 grants related to its various departments. The audit universe under General and Social Sector of the office of the Accountant General (General & Social Sector Audit), Odisha, comprises 12064 units of various levels related to 24 Grants. It also includes 151 bodies/ authorities which are either substantially financed from the Consolidated Fund of the State or audit of which has been entrusted by the Government under various sections of the Comptroller & Auditor General's (CAG's) DPC (Duties, Powers and Conditions of Service) Act, 1971 under these two sectors. List of the Departments, autonomous bodies and companies under the audit jurisdiction of the office of the Accountant General (General & Social Sector Audit), Odisha is shown in *Appendix 1.1*.

Summary of expenditure in major Departments under the audit jurisdiction of the office of the Accountant General (General & Social Sector Audit), Odisha during 2013-18 is shown in *Table 1.1*.

Table 1.1: Summary of expenditure of the Departments under the Audit jurisdiction of Accountant General (General and Social Sector Audit), Odisha

(₹ in crore)

					(
Sl. No.	Name of the Department	2013-14	2014-15	2015-16	2016-17	2017-18
1	Odia Language Literature & Culture	161.92	239.02	213.02	209.69	274.07

SI.	Name of the Department	2013-14	2014-15	2015-16	2016-17	2017-18
No.						
2	Electronics & Information Technology	78.96	95.34	110.83	111.25	99.19
3	Finance	6777.61	7072.85	6719.98	7213.97	1982.43
4	Food Supplies and Consumer Welfare	1359.77	1529.39	1269.43	1081.54	988.59
5	General Administration and Public Grievance	188.45	275.61	236.71	241.38	316.40
6	Health & Family Welfare	1985.14	3222.00	3724.14	4817.09	4928.42
7	Higher Education	1459.31	1875.81	1944.62	1973.94	1792.21
8	Home	2827.32	3206.36	3379.99	3585.35	4198.73
9	Housing & Urban Development	2493.94	2340.72	2721.88	3075.76	4683.27
10	Labour & Employees' State Insurance	69.91	197.65	221.96	96.35	136.48
11	Law	183.14	232.51	285.16	238.95	279.98
12	Panchayati Raj and Drinking Water	3335.05	4821.45	7652.22	8345.96	9302.14
13	Planning & Convergence	1190.23	1062.61	764.06	785.32	992.12
14	Revenue & Disaster Management	3553.14	2267.65	3257.10	3291.03	1992.70
15	Rural Development	1989.58	3838.99	6609.27	7276.61	7392.33
16	School & Mass Education	6716.75	7886.68	9049.63	9774.15	12058.59
17	Social Security & Empowerment of Persons with Disabilities#	0	0	0	1746.13	1914.79
18	Sports & Youth Services	57.72	64.31	85.15	102.82	250.39
19	ST & SC Development, Minorities & Backward Classes Welfare	1819.47	1944.80	2508.60	2542.57	2851.83
20	Women & Child Development & Mission Shakti	4113.84	3558.80	3812.51	2109.05	2266.84
		40361.25	45732.55	54566.26	58618.91	58701.50

(Source: Appropriation Accounts of Government of Odisha for 2013-14 to 2017-18)

Came into being w.e.f July 2015. Allotment under separate Grant was made from 201617 onwards.

1.3 Authority for audit

Authority for audit by the CAG is derived from Articles 149 and 151 of the Constitution of India and the CAG's (Duties, Powers & Conditions of Service) Act, 1971 (DPC Act). CAG conducts audit of expenditure of State Government Departments under Section 13¹ of the CAG's DPC Act. CAG is the sole auditor in respect of Autonomous Bodies, which are audited under Section 19 (2) and 19 (3)² of the DPC Act. In addition, CAG also conducts audit of other Autonomous Bodies which are substantially financed by the

Audit of (i) all expenditure from the Consolidated Fund of State, (ii) all transactions relating to Contingency Funds and Public accounts and (iii) all trading, manufacturing, profit & loss accounts, balance-sheets & other subsidiary accounts.

Audit of the accounts of Corporations (not being Companies) established by or under law made by the State Legislature in accordance with the provisions of the respective legislations or as per request of the Governor of the State in the public interest

Chapter I Overview

Government under Section 14³ of the DPC Act and Local Bodies under Section 20 (1) of the Act. Principles and methodologies for various audits are prescribed in the Regulations on Audit and Accounts, 2007 and Auditing Standards by the Indian Audit & Accounts Department.

1.4 Planning and conduct of audit

Performance Audit and Compliance Audit is conducted as per the Annual Audit Plan (AAP). Units for Compliance Audit are selected on the basis of risk assessment of the Apex unit, Audit Unit and Implementing Agencies involving matters of financial significance, social relevance, internal control systems, past instances of defalcation, misappropriation, embezzlement, *etc.* as well as findings in previous Audit Reports.

Inspection Reports are issued to the heads of Units after completion of audit. Based on the replies received, audit observations are either settled or further action for compliance is advised. Important audit findings are processed further as Draft Paragraphs for inclusion in the Audit Report.

Formal replies furnished by Departments as well as views expressed by the Heads of Departments in Exit Conferences are carefully considered while finalising the materials for inclusion in the Audit Report. Audit Reports are laid before the State Legislature under Article 151 of the Constitution of India.

1.5 Lack of response of Government to audit

1.5.1 Response of the Government to Inspection Reports

Accountant General (General & Social Sector Audit), Odisha, (AG) conducts audit of Government Departments to check for compliance to rules and regulations in transactions and to verify the regularity in maintenance of important accounting and other records as per the prescribed rules and procedures. After these audits, Inspection Reports (IRs) are issued to the Heads of Offices inspected with copies to the next higher authorities. Important irregularities and other points detected during inspection, which are not settled on the spot, find place in IRs. Serious irregularities are brought to the notice of the Government by the Office of the AG.

As per the Regulations on Audit & Accounts, 2007, the Officer in charge of the audited entity shall send the reply⁴ to an Inspection Report (IR) within four weeks of its receipt. On intimation of any serious irregularity by Audit, the Government shall undertake *prima facie* verification of facts and send a preliminary report to Audit confirming or denying the facts within six weeks of receipt of intimation. Where the fact of major irregularity is not denied by

Several non-Commercial Autonomous/ Semi-Autonomous Bodies, established to implement schemes for employment generation, poverty alleviation, spread of literacy, health for all and prevention of diseases, environment, etc., and substantially financed by Government, are audited under Section 14

⁴ Even if it is not feasible to furnish the final replies to some of the observations in the audit note or inspection report within the aforesaid time limit, the first reply shall not be delayed on that account and an interim reply may be given indicating the likely date by which the final reply shall be furnished

the Government in the preliminary report, the Government shall further send a detailed report to Audit within three months of preliminary report indicating the remedial action taken to prevent recurrence and action taken against those responsible for the lapse.

Besides the above. Finance Department of Government of Odisha had also issued instructions (December 2006)⁵ for prompt response by the executive to IRs issued by the AG to ensure timely corrective action in compliance with the prescribed rules and procedures and to ensure accountability for the deficiencies, lapses, etc., observed during inspections.

A six monthly report showing the pendency of IRs is sent to the Principal Secretary/ Secretary of the respective departments to facilitate monitoring and settlement of outstanding audit observations in the pending IRs.

Inspection Reports issued up to March 2018 relating to 3,204 offices under 24 departments showed that 47,425 paragraphs relating to 9,997 IRs had remained outstanding up to the end of June 2018. It was observed that replies were received only in case of 1076 out of 420 IRs issued during the period from April 2017 to March 2018 relating to 19 departments.

Department-wise and year-wise break-up of the outstanding IRs and Paragraphs are detailed in *Appendix 1.2*.

The unsettled IRs contained 905 paragraphs involving serious irregularities like theft, defalcation, misappropriation, etc., of Government money, loss of revenue and shortages, losses not recovered/ written off amounting ₹ 964.34 crore. The Department-wise and nature-wise analysis of the outstanding paragraphs of serious nature is showed in *Appendix 1.3*.

Triangular Committees (TC), comprising the representatives of the respective administrative department, Finance Department and Audit, held meeting in respect of 14 out of 24 Departments under the General and Social Sector for expeditious settlement of outstanding Inspection Reports/ Paragraphs. Triangular Committee meeting were not held for the remaining 10 Departments⁷. Of the 14 Departments where TC meetings were held during April 2017 to March 2018, 2283 paragraphs and 332 Inspection Reports were settled

It is recommended that Government should ensure that a procedure is put in place for (i) action against officials failing to send replies to IRs/ paras as per the prescribed time schedule, (ii) recovery of losses/ outstanding advances/

Hand book of instructions for speedy settlement of Audit objections, scrutiny of CAG Reports and initiation of action thereon, Public Accounts Committee- Procedure and work

programme

Electronics & Information Technology: 1, Finance: 1, Food Supplies & Consumer Welfare: 1, General Administration & Public Grievance: 1, Health & Family Welfare: 17, Higher Education: 15, Home: 24, Housing & Urban Development: 14, Panchayati Raj & Drinking Water: 8, Planning & Convergence: 4, Revenue & Disaster Management: 15, Rural Development: 1, School & Mass Education: 2, Science .&Technology: 1, ST & SC Development, Minorities & Backward Classes Welfare: 1 and Sports & Youth Services: 1

Odia Language Literature & Culture, Electronics & Information Technology, General Administration & Public Grievance, Information & Public Relations, Labour & Employees' State Insurance, Parliamentary Affairs, Public Enterprises, Science & Technology, Social Security & Empowerment of Persons with Disabilities and Sports & Youth Services

overpayments, etc., in a time-bound manner and (iii) holding at least one meeting of each Audit Committee every quarter.

1.5.2 Impairment to Audit scope

Section 18(1) (b) of the DPC Act stipulates that the CAG has the authority in connection with the performance of his duties under the said Act to requisition any accounts, books, papers and other documents which deal with or form the basis of or otherwise relevant to the transactions to which his duties in respect of audit extends. The provision has been further amplified by Regulation 181 of the Regulations on Audit and Accounts, 2007 which provides that every Department or entity shall establish and implement a mechanism to ensure that data, information and documents that are required by Audit are made available to it in time. Further, section 7A of Information Technology (Amendment) Act, 2008 provides that where in any law for the time being in force, there is a provision for audit of documents, records or information, that provision shall also be applicable for audit of documents, records or information processed and maintained in electronic form.

Despite such clear provisions, there were instances of non-production of records to audit which restricted the effectiveness of Audit. Out of 1296 units under various Departments audited during February 2017 to July 2018, 35 audited entities under seven⁸ Departments did not provide the vouchers relating to transactions involving ₹ 17.03 crore though sought for while conducting audit scrutiny as detailed in *Appendix 1.4*.

1.6 Response of the Departments to Draft Audit Paragraphs

Regulations on Audit & Accounts, 2007 stipulate that responses to Draft Audit Paragraphs proposed for inclusion in the Report of the Comptroller & Auditor General of India should be sent within six weeks

Draft Paragraphs are forwarded to the Principal Secretaries/ Secretaries of the concerned Departments drawing attention to the audit findings and requesting them to send their response within prescribed time frame. It is also brought to their personal attention that in view of the likely inclusion of such paragraphs in the Audit Reports of the Comptroller & Auditor General of India which are placed before the Legislature, it would be desirable to include their comments on these audit findings.

Draft Paragraphs proposed for inclusion in this Report were forwarded to the Secretaries of the concerned Departments between February and October 2018 through Demi-Official letters. The concerned Departments/ Directorates did not send replies to 7 out of 8 Draft Paragraphs featured in Audit Report.

The responses of concerned Directorates/ Departments as well as replies to initial audit memos, wherever received, have been suitably incorporated in the Report.

-

^{8 1.} Panchayati Raj & Drinking Water (13 entities), 2. Higher Education (6 entities), 3. Health & Family Welfare (4 entities), 4. ST & SC Development, Minorities & Backward Classes Welfare (3 entities), 5. Odia Language Literature & Culture (1 entity), 6. Revenue & Disaster Management (3 entities) and 7. Home (4 entities)

1.7 Follow-up on Audit Reports

Audit Reports for the year 2015-16, which were submitted to the Governor in January 2017 (Local Bodies) and March 2017 (General and Social Sector), were laid on the floor of the State Legislature in September 2017. A mechanism to ensure promptness in tabling of Audit Reports should be put in place.

After tabling of the Reports of the C&AG of India in the State Legislature, the State Government Departments are required to submit *suo motu* replies to the audit observations within three months. Review of outstanding replies on paragraphs included in the CAG's Reports on the General and Social Sector and Local Bodies on the Government of Odisha up to 2016-17 showed that replies on one paragraph pertaining to the period 2016-17 (pertaining to Local Bodies Report) involving one Department (Housing and Urban Development) remained outstanding as of September 2018. Out of 194 paragraphs pertaining to 2007-08 to 2016-17, 115 paragraphs were selected for discussion by the PAC while remaining 79 paragraphs have not been selected.

As stipulated in the Rules of Procedure of the PAC, Administrative Departments were required to take suitable action on the recommendations made in the Reports of PAC presented to the State Legislature and submit comments on the action taken or proposed to be taken on those recommendations within four months.

Action Taken Notes on 89 paras contained in two Reports⁹ of the PAC, presented to the Legislatures had not been submitted by 12¹⁰ departments to the Assembly Secretariat as of September 2018. These two Reports of the PAC had suggested recovery, disciplinary action, *etc.* A few significant cases are elaborated in *Appendix1.5*.

Action taken by administrative Departments on the recommendations of the PAC were, however, found to be inadequate and wanting.

^{9 16} th PAC Report 2018-19 and 17 th PAC Report 2018-19

Finance (2), Health & Family Welfare (14), Higher Education (2), Home (10), Housing & Urban Development (16), Law (3), Panchayati Raj & Drinking Water (2), Revenue & Disaster Management (12), Rural Development (20), ST & SC Development, Minorities & Backward Classes Welfare (1), School & Mass Education (6), Science and Technology (1)

Chapter II

Compliance Audit

Chapter II

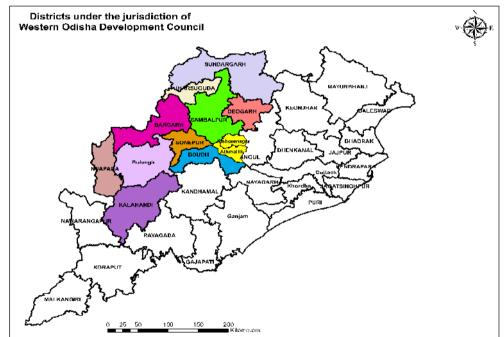
Compliance Audit

Planning and Convergence Department

2.1 Development by Western Odisha Development Council (WODC)

2.1.1 Introduction

Government of Odisha (GoO) established (November 1998) Western Odisha Development Council (WODC) with the objective of removing regional imbalances by undertaking accelerated development programmes in western Odisha. The jurisdiction of WODC spreads over 89 Blocks¹ of 10 districts of western Odisha, as shown in the map below:



Map 2.1.1: Districts under the jurisdiction of WODC

GoO enacted WODC Act, 2000 defining objectives, powers and functions as well as organizational structure of WODC. A Performance Audit on functioning of WODC was included in in the C&AG's Audit Report (Civil) for the year ended March 2005. In response to the audit observations, Government had assured (November 2005) to assess the developmental imbalances and to formulate long term action plan for removal of imbalances, to carry out impact studies and evaluation of completed projects. The Public Accounts Committee (PAC) is yet to discuss the Report. Audit, however, found the shortcomings pointed out in the Audit Report still persisting, as detailed in subsequent paragraphs.

¹⁰ districts viz., Bargarh, Bolangir, Boudh, Deogarh, Jharsuguda, Kalahandi, Nuapada, Sambalpur, Subarnapur, Sundargarh and Athamalik sub-division of Angul District

2.1.2 Organisational set up

WODC functions under the administrative control of the Planning and Convergence Department. Administration of WODC was entrusted to a council comprising of 26 members² nominated by the State Government. The Council, headed by the Chairman, was responsible for formulation of action plans of WODC and the Chief Executive Officer (CEO) was responsible for the day to day affairs, WODC executed the developmental works through the concerned line departments and Block Development Officers. The organisational set up is depicted in the Chart below:

Western Odisha Development Council (Chairman, two MPs and 11 MLAs of any constituency within the WODC area, 10 expert members. CEO and the Revenue Divisional **Commissioner (Northern Division)** Chairman (a person from the council area nominated by Government) Chief Executive Officer (an officer not below the rank of a Joint Secretary to Government of Odisha appointed by Government) **Development Officer (Odisha Deputy Director (Odisha Planning** Administrative Service Officer) Service) **Monitoring Cell/ Accounts Section/ Development Section Establishment Section**

Chart 2.1.1: Organisational Chart of WODC

Audit was conducted during April to August 2018 covering the period 2015-18. Audit test-checked records of P&C Department, WODC, District Planning and Monitoring Units (DPMUs) of all 10 districts and 47 out of 216 line departments/ blocks. The units were selected on the basis of stratified random sampling method³. Audit test checked records of 943 (10 *per cent*) out of 9151 projects⁴. Joint physical inspections (JPI) of 456 (48 *per cent*) out of 943 test-checked projects were also conducted to ascertain the achievements vis-à-vis the expected outcomes.

Nominated members: One Chairman, two MPs and 11 MLAs from the constituencies within the WODC area, 10 expert members. CEO and the Revenue Divisional Commissioner (Northern Division)

Twenty out of 87 Blocks, six out of 30 Urban Local Bodies (ULB), six out of 13 Roads & Buildings Divisions, three out of 20 Public Sector Undertakings, two out of five Integrated Tribal Development Agencies, two out of 11 Rural Works Divisions, two out of nine Rural Water Supply and Sanitation Divisions, two out of 16 electrical divisions, two out of seven irrigation divisions and two out of four Public Health Divisions

No. of projects under execution as of 1 April 2015: 786 and no. of projects approved during 2015-18: 8365

Deficient planning and institutional arrangements

2.1.3.1 Deficient planning

Government instructed (November 2013) WODC to allocate funds aiming at bridging the gaps in developmental schemes in WODC areas. Accordingly, WODC fixed (August 2013) norms for allocation of five to 40 per cent of funds for different sectors. Sector-wise percentage of funds allocation as per norms and actual allocation along with number of projects approved under each sector during 2015-18 are shown in *Table 2.1.1*:

Table 2.1.1: Sector-wise allocation of funds during 2015-18

Sector	Number of projects approved	Approved cost (₹ in crore)	Allocation as per Norms (in percentage)	Actual Allocation (in Percentage)
Other projects	3173	159.41	10	38.90
Roads & Communication	1965	94.35	15	23.03
Education	1351	89.14	15	21.76
Irrigation	1395	48.33	40	11.80
Drinking water	307	9.42	10	2.30
Electrification	147	6.62	5	1.62
Health	27	2.45	5	0.60
Total	8365	409.725		

(Source: Information furnished by WODC)

In the above context, Audit observed the following:

2.1.3.2 Inadequate allocation of funds to priority sectors

Contrary to the decision of WODC in August 2013 to give highest priority to Irrigation sector, Irrigation sector had not been given priority. Further, all other sectors were also not allocated funds as per the norm. 'Other projects'6 which were not critical to the development of the region, were given highest priority and funds to the tune of ₹ 159.41 crore (39 per cent) were allocated. For instance, construction of 77 community centres in Rourkela Municipal Corporation (RMC) were approved at ₹ 3.03 crore during 2015-18 though the city was being developed as a 'Smart City' and did not need allocation from WODC. Further, ₹ 0.32 crore was allotted (2014-15) for installation of seven statues in RMC area, which were not critical activities and violated the instructions of the Government, issued in November 2013. The amount could have been utilised in the critical projects, which could not be completed due to paucity of funds.

The P&C Department stated (October 2018) that those projects had been sanctioned in view of public demand. The fact, however, was that the sectoral allocation norm approved by WODC was not followed in allocation of funds.

Grant-in-aid of ₹ 300 crore provided by GoO during 2015-18 and the balance ₹ 109.72 crore represent interest and unspent funds of the earlier periods

Like community centres, kalyan-mandap, kirtan-mandap, mahima ashram, religious institutions, installation of statues etc.

2.1.3.3 Non-assessment of critical gaps and non-preparation of perspective/annual plan

As per Section 11 of WODC Act, WODC was to prepare long term/short-term plans and conduct impact assessment studies of various developmental programmes. P&C Department selected (November 2013) Poverty and Human Development Management Agency⁷ (PHDMA) to assess critical gaps and suggest remedial measures for socio-economic, cultural and educational development of western Odisha. WODC authorised (December 2013) the CEO to co-ordinate and execute agreement with PHDMA for the purpose. The CEO, however, neither took up the matter with PHDMA nor did P&C Department take any step in that regard. As a result, no annual/ perspective plan could be prepared and projects were approved as recommended by MPs, MLAs, CEO and other members of WODC, ignoring critical gaps. Besides, no impact study/ evaluation was conducted by WODC in respect of 26,690 projects completed as of March 2018. Some instances of projects selected without plan and not critical for development of western Odisha are detailed below:

- WODC approved digging of 39 tube wells by four⁸ Executing Agencies (EAs) at ₹ 29.22 lakh. Out of these, 10 tube wells were dug in areas where there was supply of more than 40 litre drinking water per capita per day and were referred as 'fully covered areas' instead of in 'partially covered areas', where there was supply of 10-40 litre drinking water per capita per day, and 'un-covered areas' where there was supply of less than 10 litre drinking water per capita per day. Besides, as per the terms of the agreement entered with the contractors, required chemical tests were to be conducted and final payments to the contractors were to be made after testing the work to the satisfaction of the Engineer-in-Charge. The EAs, however, had not conducted any chemical test but released final payments to the contractors. Non-conduct of chemical test did not assure of supplying safe drinking water in these areas.
- Inadmissible assistance: As per Government instruction (November 2013), WODC funds should not be allocated for projects which were eligible to be funded under other programmes/ schemes. Further, financial assistance to the private educational institutions are governed under the provisions of Orissa Education Act, 1969. Section 7 (c) (4) of the Act envisages that no grant-in-aid shall be paid to any educational institutions except in accordance with an order or rule made under this Act. Contrary to these instructions, WODC provided ₹ 9.11 crore during 2014-15 to 2017-18 to 193 certain private educational institutions. The management/ trustees of these institutions charged fees for imparting education to students. Such assistance was not permissible under WODC as these projects are covered under MPLAD/ MLALAD schemes. Further, in absence of any specific order/ rule framed under the Orissa Education Act, extension of such financial assistance was irregular.

A society working under the administrative control of P&C Department

⁸ EE, Rural Water Supply and Sanitation Divisions, Bargarh and Boudh; EE, Public Health Divisions of Rourkela and Sambalpur

P&C Department stated (October 2018) that assistance to private educational institutions was part of effort to bridge critical gaps since funds provided under MP/ MLALAD were insufficient to provide quality education. The Department also assured to identify critical gaps to assess felt needs of the area. The reply is not acceptable since as per Section 7-C (4) of the Orissa Education Act, 1969 no amount shall be paid to any private educational institution, except in accordance with an order or rule made under the Act. In the instant cases, no order or rule had been framed to extend such financial assistance.

Recommendation: To achieve the objectives set out for WODC it needs to identify the critical gaps in development and prepare long/ short term perspective plans to bridge these gaps, for implementation.

2.1.3.4 Inadequate priority to backward and very backward areas

Out of 89 blocks coming under WODC, 34 blocks (38 per cent) were very backward and 25 blocks (28 per cent) were backward. GoO instructed (June 2013) to give more priority to very backward and backward blocks. Funds allocated to different categories of blocks during 2015-18 are depicted in the *Chart 2.1.2* below:

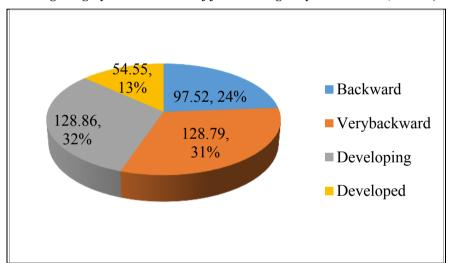


Chart 2.1.2 showing category-wise allocation of funds during the years 2015-18 (in crore)

Out of total outlay of ₹ 409.72 crore, during the years 2015-18, ₹ 183.41 crore (45 *per cent*) had been allotted for developing and developed blocks, while only ₹ 128.79 crore (31 *per cent*) had been allotted for very backward and ₹ 97.52 crore (24 *per cent*) for backward blocks. Thus, the backward and very backward blocks were not given priority in allocation of funds.

P&C Department while admitting (October 2018) the fact stated that there were backward or very backward areas in some developed blocks to which projects had been sanctioned. The fact, however, remains that there was no study or report on the basis of which such areas had been treated as backward areas contrary to the Ghadai Committee Report.

As per the Ghadai Committee Report 1991, Very backward: 34, Backward: 25, Developing: 25 and Developed: 5 blocks

Recommendation: Priority should be accorded to very backward and backward blocks in allotment of funds, so as to bring these blocks at par with developed blocks.

2.1.3.5 Approval of projects without feasibility study

WODC constituted (August 2014) a Project Screening Committee to verify feasibility/ necessity of projects to be taken up. Despite setting up of the committee it was noticed that projects were approved without verifying their feasibility/ necessity. As a result, 1,009 (4 per cent) out of 27,910 projects with outlay of ₹61.15 crore approved during 2004-2018 were found unnecessary since these projects had been executed under other schemes. These projects were cancelled during December 2013 to March 2018 and substituted with 1,033 new projects of same/ different nature.

P&C Department while admitting (October 2018) the fact attributed reasons for non-conducting of feasibility study to non-availability of technical manpower with WODC. The fact, however, was that technical persons were appointed as expert members to the WODC during the above period.

2.1.3.6 Non-utilisation of assets due to improper planning

GoO instructed (April 2011) to ensure full funding of the projects taken up by WODC for timely completion. It was noticed that the WODC had approved projects without considering requirements of total funds for construction of allied infrastructure. As a result, the completed projects could not be put to use in absence of allied infrastructure as revealed during (June/ July 2018) Joint Physical Inspection (JPI). Few such instances are discussed below.

Table 2.1.2 showing idling of assets due to non-creation of allied infrastructure

Name of the project (Year of	Cost of	Audit observation
completion)	completion	rudit observation
completion)	(₹ in crore)	
Construction of Gangadhar Meher Memorial Auditorium-cum- Research Centre & Library Hall at Barpali College, Bargarh (September 2016).	1.08	The building could not be put to use for want of requisite furniture & fixtures as of July 2018.
Construction of 120-seated ladies hostel building at Lala Lajpat Rai Law College, Sambalpur (March 2018).	2.21	Provisions for beds, tables and chairs, etc., required for functioning of the hostel were not provided in the estimate. The Principal of the college stated during JPI (June 2018) that the college did not have adequate resources for procurement of furniture and fixtures.
Construction of Western Odisha Freedom Fighter Memorial Hall and	0.84	The building could not be put to use for want of interior furnishing 10.
Museum at Sambalpur (June 2016).		
Total	4.13	

(Source: Records of sampled Executing Agencies)

False ceiling, partition, showcase for keeping antiquities, electrification and lighting

Thus, due to non-procurement of required furniture and fixtures, assets created at an expenditure of ₹ 4.13 crore were kept idle. The Department assured (October 2018) to make holistic assessment of needs and allocate funds accordingly for proper utilisation of assets.

2.1.3.7 Deficient institutional arrangement

Section 4 of WODC Act, 2000 authorised the State Government to nominate two members of the Lok Sabha and 11 MLAs on rotational basis from the areas coming under WODC for two years. Section 4 (c) of WODC Act stipulated that 10 persons having special knowledge in different¹¹ spheres were to be nominated to WODC for five years as expert members. In this context, Audit noted the following:

- Non-filling up of vacant posts in the Council: Terms of two Members of Lok Sabha and 11 MLAs had expired on 18 June 2016 which remained vacant as of March 2018. Thus, the inputs, suggestions and participative nature of the council, as envisaged, was not being fulfilled. The Department stated (October 2018) that 11 MLAs and two MPs had been nominated (August 2018) to WODC. The fact, however, was that the vacancies had not been filled in for more than two years.
- Lack of transparency in nomination of expert members: GoO nominated (May 2015 & March 2018) eight expert members to WODC for five years. The expertise of members in different fields and the basis of their selection were not on record. As such, the nomination of expert members to the WODC was not transparent. During exit conference, Development Commissioner took cognizance of the matter and assured to rectify the situation.

In absence of assessment of critical gaps and non-preparation of perspective plans/ annual plans, identification of projects was based only on recommendation of members. Thus, vacancy in posts of members had resulted in fewer inputs coming from the Council members, improper selection of projects (lack of expertise) as well as irrational allocation of funds among different blocks.

Recommendation: Filling in the post of members in the Council may be done timely and selection of expert members may be transparent and keeping in view of the need of areas of expertise for WODC as well as rotation amongst elected representatives of the region.

2.1.4 Financial management

GoO provided ₹100 crore per annum from 2008-09 onwards to WODC for undertaking various developmental projects. Year-wise receipt and utilisation of funds during 2015-18 are shown in *Table 2.1.3*:

Planning, finance and accounts of Government, wide experience in public administration or social service, experts of special knowledge in different fields like education including law, technical education and vocational training, Agriculture, Industries, Irrigation, Public Health, Forestry, Mining, Public Works, Employment or management of people's problems

Table 2.1.3: Details of receipt and utilisation of funds during 2015-18

(₹ in crore)

Year	Opening Balance	Grants in aid	Other receipts ¹²	Total	Released to Executing Agencies	Closing Balance	Percentage of Utilisation
2015- 16	89.66	100.00	8.67	198.33	123.77	74.56	62.41
2016- 17	74.56	100.00	9.73	184.29	140.57	43.72	76.28
2017- 18	43.72	100.00	7.46	151.18	135.21	15.97	89.44
Total		300	25.86		399.55		

(Source: Information furnished by WODC)

2.1.4.1 Unspent funds

As per the conditions of sanction orders of P&C Department, funds were to be utilised during the year of sanction. Contrary to this, ₹ 15.97 crore were lying unspent with WODC as of March 2018. It was also observed that ₹ 135.71 crore¹³ was lying unspent with 10 District Planning and Monitoring Unit (DPMUs) and 46 test checked Executing Agencies (EAs) as of March 2018. Audit analysis revealed that ₹ 57.20 crore out of ₹ 151.68 crore was lying unspent for 1 to 14 years¹⁴. P&C Department stated (October 2018) that suitable instructions had been issued to the Collectors to expedite utilisation of funds.

2.1.4.2 Diversion of funds

WODC had sanctioned ₹ 1.40 crore for construction of 19 community centres and 11 other projects. 16 EAs, however, utilised the funds in construction of temples (₹ 62.83 lakh), other assets¹⁵ (₹ 62.61 lakh) and payment of salary (₹ 17 lakh), which had not been approved by WODC. P&C Department stated (October 2018) that the concerned Collectors had been instructed for taking necessary action against errant officials/ EAs.

2.1.4.3 Non-submission of utilisation certificates

Rule 173 of the Orissa General Financial Rules (OGFR) read with the conditions of sanction order of P&C Department provided that utilisation certificates (UC) should be furnished to the Department by 30th June of the succeeding year of allotment. A comment has been made vide Paragraph 3.5.2 of the C&AG's Audit Report (Civil) for the year ended March 2005 on non-receipt of UC by WODC from the executing agencies. Scrutiny of status of submission of UC by WODC revealed that WODC had not submitted UC for ₹ 200.01 crore pertaining to the grants received during 2001-02 to 2017-18

¹² Interest and funds received back from the executing agencies

^{13 10} DPMUs (₹ 78.35 crore) and 46 executing agencies (₹ 57.36 crore)

One to three years (₹ 46.85 crore), four to five years (₹ 5.45 crore), more than five years (₹ 4.90 crore)

Badminton court, crossed drainage, boundary wall, repair of old age home, extension of college building & library, installation of electric transformer, welcome gate, *etc*.

though the amount had been utilised. Further, in the case of four¹6 test checked EAs, they had submitted UCs for ₹ 2.13 crore without utilisation of funds, which is highly irregular. P&C Department assured (October 2018) of taking corrective action.

2.1.4.4 Irregularities in tendering process

• **Procurement of material without tender:** As per the Odisha Public Works Department (OPWD) Code, cost of material exceeding ₹ 50,000 should be procured through open tender. Out of 416 cases test-checked in Audit, 350 works (84 *per cent*) were executed departmentally. In all 350 cases, construction materials worth ₹ 5.33 crore were procured without open tender. The concerned EAs procured the material through hand receipts from unregistered local suppliers. Further, no Material at Site Account was maintained to ensure proper accounting of receipt and utilisation of materials procured.

P&C Department stated (October 2018) that concerned district collectors had been told to enquire into the matter and report.

Non-recovery of penalty for delay in completion of work: As per conditions of contract, penalty at 10 per cent (maximum) of estimated cost was to be levied on the contractor for non-achievement of proportionate progress during execution of work/ delay in completion of work. In 55 (83 per cent) out of 66 test checked works, the contractors did not achieve proportionate progress and delayed execution by 1.2 months to four years. The contractors could execute works valuing ₹3.48 crore against estimated cost of ₹13.35 crore within the stipulated period. In these cases, the delay was attributable to the contractors and no extension of time was sanctioned. Due to non-achievement of proportionate progress/ delay in execution of works, the contractors were liable for payment of penalty of ₹0.98 crore. But the EAs did not recover the same from the contractors. Thus, undue benefit to the tune of ₹0.98 crore was extended to the contractors. The EAs concerned were responsible for such nonrecovery of penalty from defaulting contractors for delay in execution of works.

P&C Department stated (October 2018) that concerned district collectors had been instructed (September 2018) to effect necessary recovery.

2.1.5 Efficiency and effectiveness in implementation of schemes to achieve intended objectives

Projects approved by WODC were submitted to P&C Department for approval. After approval, WODC selected Executing Agencies (EAs) for execution of projects and released funds to the EAs through the District Collectors. The EAs were to submit utilisation certificate to WODC through

BDO Lathikata: ₹ 2.03 crore; BDO Jamankira: ₹ 0.03 crore; BDO Ullunda: ₹ 0.02 crore and BDO Kantamal: ₹ 0.05 crore

the District Collectors. Projects approved during 2015-18 and status of their completion as of March 2018 are shown in *Table 2.1.4*:

Table 2.1.4: Details of projects sanctioned during 2015-18

Year	Projects sanctioned		Status as of March 2018		
	No.	Outlay (₹ in crore)	Completed (percentage)	On-going (percentage)	Not started (percentage)
2015-16	2806	116.42	2328	289	189
2016-17	3052	149.39	1964	735	353
2017-18	2507	143.91	650	855	1002
Total	8365	409.72	4942 (59)	1879 (22)	1544 (18)

(Source: Information furnished by WODC)

Audit test checked records of 943 projects¹⁷ and conducted JPI of 456 projects (48 *per cent*). The deficiencies noticed in execution of projects are discussed below:

2.1.5.1 Road and communication sector

Audit test-checked 285 out of 1965 projects relating to Roads and Communications and found following discrepancies:

• *Improper survey before taking up of the project*: WODC approved (March 2016) construction of one bridge and two culverts at ₹ 2 crore near Indravati Reservoir over Sana Nadi¹⁸. As per the project report, there were 16 villages with population of more than 5000, who were depending on boats throughout the year to visit Block headquarters. The work was executed by the Project Administrator, ITDA, Thuamul Rampur and was completed (15 June 2018) at ₹ 1.80 crore. On scrutiny of records and JPI (5 July 2018) of site, Audit noticed that the bridge alone was not adequate to provide road connectivity to the targeted villagers since another bridge on another river (photograph) was required to provide complete road connectivity.

Projects executed during 2015-18: 659 and earlier period: 284

On Tentulipadar to K. Cheptaghat Village under Thuamul Rampur Block of Kalahandi District



Photograph showing bridge constructed over the river Sana

WODC, however, had not prepared any plan to construct the second bridge as of July 2018. Thus, no road connectivity could be provided to the targeted villagers despite spending ₹ 1.80 crore. The Department while admitting (October 2018) the fact stated that ₹ 5.88 crore had been sanctioned (September 2018) out of State budget for construction of another bridge to connect the missing link.

• Substandard execution of road work: As per the model plan and

estimate prepared 2015) (December WODC for construction of cement concrete roads, metal concrete (CC 1:3:6) of 0.10 m would be laid 2.60 mtr wide The chips pavement. concrete (CC 1:2:4) of 0.10 m would be laid in 3.05m width over metal concrete. Estimates were



Substandard work of road from Jamgaon to Mistrypada in Sinapalli Block

prepared accordingly and funds were provided to EAs. Despite this, 102 CC roads out of 156 test checked roads constructed at ₹ 4.92 crore, were found to be of lower thickness i.e., between 0.125m (5") and 0.195m (7.7"). During JPI (May to August 2018), cracks/ damages were noticed in 17 CC roads, as quality of construction was not ensured, as per norms.

P&C Department stated (October 2018) that they had called for explanations from the concerned EAs.

2.1.5.2 Irrigation sector

Audit test-checked 217¹⁹ out of 1395 projects relating to irrigation sector and observed following discrepancies.

(a) Unfruitful expenditure of ₹ 7.17 crore

- Maliguda minor irrigation project (MIP) was taken up at ₹ 1.74 crore in 2001-02 to provide irrigation facility to 140 hectare land in three²0 villages of Lanjigarh block. Out of ₹ 85 lakh provided by WODC, the EA utilised ₹ 84.55 lakh as of November 2009. WODC did not provide the balance amount despite the request of the Executive Engineer in November 2012 and September 2015, the reasons for which were not on record. As a result, the balance²¹ work remained unexecuted and the expenditure of ₹ 84.55 lakh became wasteful and no irrigation facility could be provided.
- In respect of 30 check dams, the estimates did not provide for construction of the distribution canal. During JPI, it was noticed that the upstream of 24 check dams were filled with earth, sluices had been left open/ damaged and body walls of two check dams were broken. As a result, 24 check dams completed at ₹ 4.81 crore failed to provide irrigation facility to targeted 764.09 hectares of land.
- In case of three²² check dams, an expenditure of ₹ 56.91 lakh was incurred out of ₹ 97.26 lakh provided by WODC. Balance ₹ 40.35 lakh was diverted by the EA to other check dams approved by WODC. As a result, three projects remained incomplete. In three²³ other cases, the check dams remained incomplete after utilisation of ₹ 78.29 lakh due to insufficient fund. As a result, irrigation facility could not be provided for 240 hectares of land in these six incomplete projects.
- 24 Lift Irrigation Points (LIPs)/ repaired/ renovated at ₹ 16.26 lakh by three²⁴ test-checked EAs were lying defunct due to non-availability of electricity connections, damage to the structures, *etc*. As a result, irrigation facility could not be provided to targeted 480 hectares of land.

Thus, due to non-construction of distribution system, non-completion of projects, damage of structures, etc., irrigation facility for 1624.09 hectare land was not provided despite incurring expenditure of ₹7.17 crore on 55 projects. Non-sanction of additional funds by the CEO, WODC, improper estimation and maintenance by the EAs resulted in unfruitful expenditure.

Minor irrigation projects/ checkdams/ lift irrigation projects:98 and bandha/ kata/ tank:

²⁰ Kandama, Bandile and Musanal

Completion of canal system, construction of outlets, syphones, village road crossing, construction of branch canal, *etc*.

Latiaguda Check dam, Debriguda Check dam in Thuamul Rampur Block and Balarampur check dam in Junagarh Block

²³ Check Dam over Pearmanji Nallahin M Rampur Block, Check Dam across Satijore Nallah at Salepali in Bhawanipatna Block and Check dam over Mohrajore near village Keshrajpur in Boden Block

EE, Odisha Lift Irrigation Corporation Limited, Sundergarh, Rourkela and Bhawanipatna Divisions

P&C Department stated (October 2018) that the main objective of check dam was to check soil erosion and ground water recharging. The fact, however, was that check dams had been constructed specifically for irrigation purpose. Regarding defunct LIPs, the Department assured to take corrective measures.

2.1.5.3 Health sector

Audit test checked records of five out of 27 projects taken up under health sector and observed the following deficiencies:

(a) Non-commencement/ mid-way closure of medical colleges and hospitals (MCH)

WODC invited (February 2003) expression of interest for setting up of three medical colleges at Bolangir, Kalahandi and Rourkela from trusts/ institutions having experience in the field of medical education. Accordingly, WODC inked Memorandum of Understanding (MoU) with three private parties. The objective was to provide quality healthcare facilities in the WODC area. The details of MoUs and assistance provided are given in the table below:

Table 2.1.5: showing status of Medical Colleges and Hospitals (MCH)

Name of Medical College & Hospital (MCH)	Name of private party/ Date of signing of MoU	Amenities provided by GoO/ WODC	Present status
Medical College & Hospital at Jaring, Kalahandi	Selvam Educational and Charitable Trust (SECT), Tamilnadu/ 30 January 2004	25 acre land free of premium by GoO and ₹10 crore by WODC.	Hospital admitted first batch of
Medical College & Hospital at Bolangir	Three ²⁶ private parties during December 2003 to October 2006	25.00 acre land free of premium by GoO and ₹ 27 lakh by WODC.	Initially WODC decided to establish MCH at Bolangir and constructed (December 2001) an administrative building for ₹ 27 lakh. Due to non fulfilment of prerequisites ²⁷ ,MCH could not be made functional. Subsequently, WODC signed MoU with three private parties for

Blood bank, central oxygen supply, central library, hostel facility, etc.

M/s GSL Trust, Rajahmundary, Andhra Pradesh, M/s Jassar Medical Education Health Foundation, Uttar Pradesh and Balaji Education and Charitable Trust, Puducherry) in December 2003, August 2005 and October 2006 respectively. Due to non-commencement of work, the MoUs were cancelled in December 2004, April 2006 and August 2008 respectively

Consent/ No Objection Certificate from the concerned affiliating University and proof of ownership of land for getting permission of MCI

Name of Medical College & Hospital (MCH)	Name of private party/ Date of signing of MoU	Amenities provided by GoO/ WODC	Present status
			establishment of the MCH. The private parties, however, failed to meet the criteria of MCI regarding infrastructure. WODC cancelled MoUs in December 2004, April 2006 and August 2008. The administrative building was lying unutilised as of July 2018.
Medical College & Hospital at Rourkela	Vigyan Bharati Charitable Trust (VBCT), Bhubaneswar/ 4 July 2008	25 acre land free of premium by GoO and ₹ 7.98 crore by WODC	MCI permitted admission of 100 students from 2012-13 to 2016-17. VBCT failed to meet the infrastructural norms and as a result MCI imposed restriction on admission from 2017-18.

(Source: Records of WODC)

In this connection, Audit observed the following:

The high level committee constituted (March 2003) by the Government selection of private partners did approve the case of SECT as it had no experience in running a medical college. Subsequently, on the recommendation (January 2004) of



Photograph of closed Sardar Raja Medical College and Hospital, Jaring, Kalahandi

WODC, Government approved SECT as the private partner for establishment and operation of the MCH in Kalahandi. Thus, due to selection of a private partner without due diligence and without considering its background/ experience, establishment of MCH in Kalahandi became defunct.

- The private parties associated with Rourkela and Kalahandi Medical Colleges did not provide free treatment to BPL families during the period of their operation as committed in the MoU.
- As per terms of MoU, the amount of assistance was to be recovered with interest at 10 *per cent* per annum from the private partners in case of non-fulfilment of conditions prescribed by MCI. As both the parties failed to fulfil the stipulations of MCI, they were liable to refund assistance of ₹ 17.98 crore and interest of ₹ 15.47 crore. Though

WODC had raised demand for getting refund of the amount in August 2015, the same had not been refunded by the private parties as of July 2018.

Thus, selection of SECT having no experience in running a medical college and non-fulfilment of norms of MCI led to closure of Kalahandi MCH. Similarly, VBCT failed to fulfil the norms of MCI which led to denial of permission for admission of students in MCH, Rourkela for 2017-19. Also, the MCH at Bolangir could not be made operational due to non-commencement of works by private parties. As a result, the objective of providing medical facilities to the people of WODC area could not be achieved.

The Department stated (October 2018) that they had initiated recovery process in case of MCH at Kalahandi and stopped further payment of instalment in case of MCH at Rourkela. P&C Department, however, did not furnish any reply on non-utilisation of assets created for MCH Bolangir.

(b) Non-achievement of intended objectives of establishment of an eye hospital

WODC entered (4 January 2014) into an MoU with the LEPRA Society, Bhubaneswar for establishment of a 30 bedded Eye Hospital at Junagarh in Kalahandi District in Public-Private Partnership (PPP) mode. WODC provided ₹ 74.72 lakh against the commitment of ₹ 60 lakh made as per the MoU. The hospital was to perform 10,000 cataract surgeries per annum. The cataract surgeries of BPL patients were to be done free of cost.

Audit noticed that the eye hospital was functioning with one doctor, nine beds and one vehicle since September 2016, against the commitment of putting up 30 beds in the hospital as well as providing five vehicles. The hospital had conducted only 174 cataract surgeries (0.87 per cent) during last two years ending March 2018. Thus, due to inadequate human resources and infrastructure, the intended objectives were not achieved despite WODC providing assistance of ₹ 74.72 lakh to the private partner, for setting up the eye hospital. The Department stated (October 2018) that Collector, Kalahandi had been instructed for taking necessary action on the matter.

2.1.5.4 Project Implementation in Other sectors

Audit test checked 289 out of 3173 projects taken up under Other sectors (other than education, health, irrigation & road and communications) and observed following deficiencies:

(a) Non-completion of projects due to deviation from the approved design: 115 projects²⁸ taken up during 2008-18 at ₹ 10.95 crore by 20 EAs remained incomplete as of July 2018 as summarised below:

Construction of community centres, kalyan mandaps, additional classrooms for school/colleges, culverts, *etc*.

Table 2.1.6: showing details of projects remained incomplete due to deviation from the design

the design		T 104	D 6 1.4
No. of	Period of	Expenditure	Reasons for non-completion
projects	execution	(₹ in crore)	
66 ²⁹	2008-09 to 2017- 18	3.51	During execution of works, 10 EAs had not followed the model estimate/ specific estimates approved by WODC. They had constructed the buildings with higher plinth area than the approved plinth area. As a result, the buildings remained incomplete requiring additional funds for completion. **Ealyan Mandap at Padhatikra, Bheden Block remaining incomplete since 2014-15**
38 ³⁰	2011-12 to 2017- 18	1.95	Without assessing the actual requirement of funds, WODC provided ₹ 2.41 crore for 38 projects. The EAs could not complete the works due to want of funds. As a result, the assets remained incomplete.
11 ³¹	2009-10 to 2017- 18	2.23	Eight EAs could not complete the works due to change in design, one due to site dispute and two due to poor quality of work.

(Source: Records of sampled EAs)

The EAs are responsible for any deviation in the assigned work/project. Due to non-completion of projects, the desired objectives could not be achieved and expenditure of ₹ 7.69 crore became unfruitful.

The Department while admitting (October 2018) the fact stated that the projects would be completed after mobilizing additional funds for the purpose.

(b) Non/mis-utilisation of assets for intended purpose: Twelve projects completed during 2015-17 at \ge 1.31 crore remained unutilised, as detailed in Appendix 2.1.1. In one case, classrooms constructed for a college in October 2016 at an expenditure of \ge 11.43 lakh were not put to use, as the same had not been inaugurated. In another case, a community centre was being utilised by a political party.

Community centres: 32 (₹ 92.39 lakh), kalyan mandaps: 18 (₹ 125.68 lakh), additional classrooms for school/colleges: 10 (₹ 95.89 lakh and others: 6 (₹ 36.98 lakh)

Community centres: 8 (₹ 23.97 lakh), kalyanmandaps: 12 (₹ 47.21 lakh), additional classrooms for school/ colleges: 6 (₹ 44.61 lakh and others: 12 (₹ 79.39 lakh)

Community centre: 1 (₹ 0.86 lakh), kalyan mandap: 1 (₹ 17.33 lakh), additional classrooms for school/ colleges: 3 (₹ 12.47 lakh and others: 6 (₹ 192.45 lakh)

The Department stated (October 2018) that concerned collectors had been instructed (September 2018) for taking necessary action in the matter.

2.1.6 Sustainable Development Goals (SDGs) for WODC area

NITI Aayog of GoI monitors progress in achievement of various Sustainable Development Goals (SDGs) set under UNSDG. Based on the extent of achievement, NITI Aayog prepares an index in respect of each goal and labels the achievement as Aspirant (0-49), Performer (50-64), Front runner (65-99) and Achiever (100).

Odisha scored 58 (Front runner) as per the composite SDG index.

It was observed that there were lapses on the part of WODC in providing necessary imeptus in line with the objectives of SDGs as detailed below:

- In the matter of supply of drinking water, areas not covered under other drinking water supply schemes had not been prioritised, as discussed in *Paragraph 2.1.3.3*.
- WODC had allocated only ₹ 128.79 crore (31 *per cent*) for very backward and ₹ 97.52 crore (24 *per cent*) for backward blocks out of total outlay of ₹ 409.72 crore. Thus, the backward and very backward blocks were not given priority in allocation of funds (*Paragraph 2.1.3.4*).
- Assets created by WODC could not be put to use due to non-construction of allied infrastructure etc. This resulted in non-achievement of the very objective of bringing accelerated growth in the region (*Paragraph 2.1.5.2*).
- Advanced healthcare facilities could not be provided to the people of the region due to non-functioning of MCHs at Kalahandi, Rourkela and Bolangir. Thereby, the objective of providing medical facilities to the people of WODC area could not be achieved (*Paragraph 2.1.5.3*).

Even after 12 years of its implementation, WODC is yet to ensure proper planning to identify and fill the critical gaps and to ensure integrated development in WODC area.

Recommendation: Audit recommends that measurable targets should be set for achievement in terms of human development i.e. drinking water, resource allocation to backward areas, sustainable agriculture, health coverage, etc.

2.1.7 Monitoring mechanism

The Planning and Convergence Department constituted District Level Monitoring Committee (DLMC) in September 2011 with the main functions to review the progress of implementation of projects sanctioned by WODC. The Committee would be established in each concerned district to be headed by the respective District Collectors. The structure of the committee is presented in the chart below:

Chairperson
(Collector)

Members (Representative of executive agencies, representative of WODC, Deputy Director District Planning and Monitoring Unit (Member Convenor)

Chart 2.1.3: Organisational chart of DLMC

Audit noticed the following shortcomings:

Non-functional DLMC: The P&C department constituted district level monitoring committee (DLMC) to monitor and suggest essential and need based projects for the concerned districts of WODC. This was required for funding of the projects and to help remove regional imbalances. The DLMC was to meet once every month. During the years 2015-18, the DLMC, however, remained mostly non-functional (met only 21 times (6 per cent) against requirement of 360 meetings).

As a result, 1544 projects sanctioned during 2015-18 were not started while 1879 projects remained incomplete; 115 projects remained incomplete despite incurring expenditure of sanctioned amount due to deviation of approved design by the EAs, targeted ayacut³² could not be achieved in 55 MIP/check dams/ LIPs (*Paragraph 2.1.5.2*). Thus, monitoring by WODC and DLMC was not only deficient, but also failed to give any positive impetus to project execution as envisaged by the P&C Department.

Non-review of progress in execution: As per Section 11 of the WODC
Act, WODC was to review, supervise, co-ordinate and monitor
different projects of the Government in the WODC area including
various developmental projects undertaken by WODC through EAs.
WODC, however, had not undertaken any review of projects of
Government in the WODC area.

P&C Department stated (October 2018) that the CEO was conducting regular reviews of WODC projects and assured convening of regular meeting of DLMCs.

Recommendation: DLMCs should meet regularly and monitor ongoing projects for ensuring their efficient and effective implementation for benefit of the public.

Area to be irrigated/ under irrigation

2.1.8 Conclusion

The efficiency and effectiveness of decision making activities of WODC were hampered due to non-filling of members into the Council as well as non selection of members with requisite expertise and not adopting a rotational policy. The basic objective of WODC to bridge the critical gaps could not be achieved due to non-assessment of critical gaps. Absence of a long term plan prevented WODC from adopting a focused approach to achieve specific objectives over a fixed period. As a result, misplaced priorities in utilisation of funds were observed since irrigation as a priority sector was not provided with adequate funds. Backward blocks had not been given due priority in allocation of funds. Many of the projects were not addressing the regional/ beneficiary needs since the implemented projects did not yield the intended benefits. Overlapping of objectives with other schemes was also noticed. Thus, continuance of WODC in its present form raises questions of its efficacy to meet the objectives for which it was set up, in view of serious persistent shortcomings in its functioning since its formation.

Science & Technology Department, Energy Department and Housing & Urban Development Department

2.2 Development and popularisation of Renewable Energy in the State

2.2.1 Introduction

Renewable energy (RE) is energy, which is naturally replenished on a human timescale. The sources of RE are sunlight, wind, bio-mass, rain, tides, waves, geothermal, heat, *etc*. The National Action Plan for Climate Change (NAPCC)³³ of Government of India envisaged to increase share of RE in the total energy mix by 2020. The Ministry of New and Renewable Energy (MNRE), GoI assessed RE potential of the country as 897 GW. MNRE set (2015-16) a target of creating 175 GW RE generating capacity by 2022 against 35.78 GW³⁴ created by the end of 2015. Against this, the RE capacity created by end of March 2018 was 69.02 GW (7.70 *per cent* of RE potential).

India's first response to climate change issues, issued in 2008 by Government of India to deal with rising emissions and its effect on developmen.

³⁴ Solar-3743.97 MW, Wind-23444 MW, Bio power-4533.63 MW, SHEP-4055.36 MW

State-wise RE potential and exploited capacity as of March 2018 is shown in *Chart 2.2.1*.

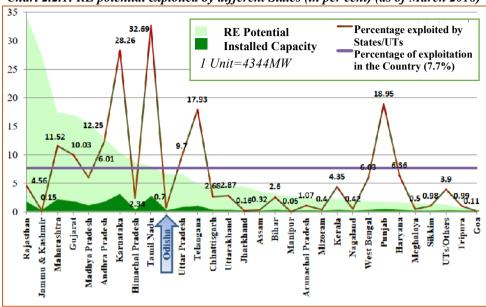


Chart 2.2.1: RE potential exploited by different States (in per cent) (as of March 2018)

(Source: MNRE/ Central Electricity Authority)

As per the assessment of MNRE, GoI and Central Electric Authority, GoI, the RE potential of the State is 27,727 MW. Consistent with NAPCC, the GoO formulated State Action Plan for Climate Change in 2010 and framed the RE Policy of the State in November 2016. In the RE Policy, the target to create RE capacity was set at 2,750 MW, to be achieved by 2022. Against this, RE capacity of the State stood at 195 MW at the end of 2018, which was 7.09 *per cent* of the target. RE capacity (195 MW) constituted 2.66 *per cent* of the total power generating capacity (7338 MW) from RE and non-RE sources in the State.

In the State, Odisha Renewable Energy Development Agency (OREDA) is the State Nodal Agency to develop, promote, exploit, extend and popularise non-conventional/ renewable sources of energy. Under the Odisha Renewable Energy Policy 2016, (i) Green Energy Development Corporation Limited (GEDCOL) was designated as the nodal agency for developing all on-grid solar and hybrid³⁵ power projects of 1 MW and above, (ii) Engineer-In-Chief (EIC), Electricity was designated as the authority for Small Hydro Electric Projects³⁶ (SHEPs) and (iii) OREDA was responsible for developing other RE projects³⁷. Functions of associated entities for creation of RE capacity in the State are depicted in *Chart 2.2.2*.

_

³⁵ A Project combination of multiple RE sources

The hydro projects with a generating capacity up to 25 MW

Solar, biomass, waste to energy and wind

Implementation of RE in Odisha S&T Department Odisha Electricity **Energy Department** Regulatory Commission All RE Projects up to 1 (OERC) Project capacity above 1 MW MW except and all Small/Mini/Micro Small/Mini/Micro Hydro - Regulatory body Hydro Electric Projects Electric Projects GEDCOL OREDA On-grid Solar & hybrid power Project capacity 1 MW and All Solar including above off-grid, up to 1 MW, Wind, Biomass, WTE Projects EIC (Electrical) Small/Mini/Micro Hydro Electric Projects

Chart 2.2.2: Implementation of RE projects in the States by different entities.

Audit was conducted from April to August 2018 covering the period from 2013 to 2018 with the objective of examining efficiency in implementation of projects. Audit test checked records in Science & Technology (S&T), Energy and Housing and Urban Development Departments and nine agencies³⁸ involved in implementation and accounting of RE projects in the State. Audit also conducted joint physical inspection (JPI) of assets in the presence of authorised officials. An organogram depicting the organisational hierarchy of OREDA is at *Chart 2.2.3* below:

_

Odisha Renewable Energy Development Agency (OREDA), Green Energy Development Corporation (GEDCOL), Engineer-in-Chief, Electricity, Odisha, Grid Corporation of Odisha Limited (GRIDCO), Odisha Electricity Regulatory Commission, State Load Dispatch Centre, Bhubaneswar Municipal Corporation, Odisha Lift Irrigation Corporation (OLIC), and Director of Agriculture and Farmers Empowerment (DA&FE).

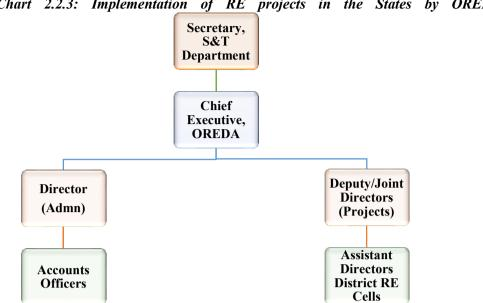


Chart 2.2.3: Implementation of RE projects in the States by OREDA

2.2.2 Development of Renewable Energy Projects

The RE Policy of 2016 was to remain in place till 31st March 2022 or till a new policy was announced. The Government envisaged to achieve the following targets for addition (2750 MW) of RE capacity in the State by the year 2022. (**Table 2.2.1**):

Table 2.2.1: Showing percentage	e of capacity addition (of RE in the state (in MW)
---------------------------------	--------------------------	----------------------------

Sl. No.	RE Source	National potential	State potential	Target for addition by 2022 in State	Capacity as of March 2018	Capacity addition during 2016 to March 18	Percentage (Capacity addition to target)
1	Solar	748990	25780	2200	71.75	23.75	1.07
2	Wind	102772	1384	200	0	0	0
3	SHEP	19749	295	150	58.15	0	0
4	Biomass	17536	246	180	50.40	0	0
5	WTE	2554	22	20	0	0	0
Total		891601	27727	2750	180.3039	23.75	0.86

(Source: MNRE, State RE Policy, OREDA, GEDCOL and EIC)

During 2016 to 2018, the State could make capacity addition of only 23.75 MW (0.86 per cent) and as of March 2018, the total RE installed capacity was 180.30 MW (6.56 per cent). In terms of exploitation of the solar potential, Odisha ranked⁴⁰ 17th among 29 States. In respect of energy from wind, small hydel, biomass and waste sources, no capacity addition had been made.

It was observed that GoO though constituted Odisha Renewable Energy Empowered Committee in January 2017, the Committee did not meet once to review the implementation of the RE policy. The implementing agencies viz., GEDCOL, OREDA and EIC had also not prepared their own targets to achieve the State target.

Capacity existing as of March 2016 was 156.55 MW

⁴⁰ Source: Annual Report of MNRE for the year 2017-18

The Government stated (December 2018) that 121.25 MW had been further added to the solar capacity by August 2018 and 1220 MW project were in the pipeline to meet the target by 2022. The fact, however, remained that the achievement was only 0.86 *per cent* of the target at the end of two years of policy period indicating slow pace of implementation. Also, even after accounting for the further additions the achievement would still be short of the target by 1228.45 MW (2750 MW – 1521.55 MW⁴¹).

Audit analysed efforts made to develop projects under various RE sources and observed the following:

2.2.3 Solar Energy

The Odisha Renewable Energy Policy, 2016 had framed policies for the Centralised 'On Grid' (Grid Connected) and Decentralised 'Off-Grid' Renewable Energy projects. On-grid RE projects are connected to utility grid and the excess electricity generated above the required load is fed to the grid. The Mega Solar Power Plants/ Roof Top Solar Power Plants, *etc.*, are examples of on-Grid systems. On the other hand, independent solar backup system used as standalone power system for domestic use are off-grid. Batteries are used to store electricity generated for RE source. However, excess electricity generated during day time above the required load is not used, as the system is not connected to utility Grid. Solar inverters, solar lanterns, solar streetlights, *etc.*, are off-grid systems (*Chart 2.2.4*).

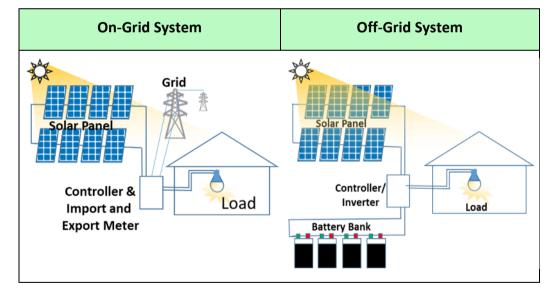


Chart 2.2.4: Solar Grid System

2.2.4 Renewable Purchase Obligation by GRIDCO

In order to promote generation of electricity from renewable sources of energy in the State, Orissa Electricity Regulatory Commission (OERC) issued OERC (Renewable and Co-Generation Purchase Obligation and its Compliance)

_

Upto March 2018 – 180.30 MW + 121.25 MW (Reply of Department) + 1220 MW (Proposed) = 1521.55MW

Regulations, 2010. Large consumers⁴² of electricity were required to procure one to 2.3 per cent⁴³ of their annual energy consumption during 2010-16 from RE sources i.e., through Renewable Purchase Obligation (RPO). OERC again notified RPO percentage from 2015-16 to 2019-20 through its Regulation 2015⁴⁴. As of March 2018, GRIDCO was the sole buyer and distributor of power in Odisha. OERC designated (August 2015) OREDA as State Agency for accrediting and recommending RE projects as well as developing protocol to ensure compliance of RPO. In line with this, State Government also framed Odisha Renewable Energy Policy 2016 targeting addition of 2750 MW capacity from RE sources by 2022. During 2013-14 to 2017-18 capacity addition was only 83.75 MW⁴⁵.

It was, however, observed that OREDA submitted protocol⁴⁶ in November 2017 to OERC outlining the procedure for enforcement of RPO. The same was pending for approval of OERC (July 2018). As such, OREDA did not identify the obligatory entities for enforcing the RPO. Even, GRIDCO (the sole bulk purchaser of electricity in the State) too failed to comply with the RPO.

2.2.4.1 Solar RPO Compliance

As per Odisha RE Policy 2016, the target for capacity addition in Solar was 2200 MW by 2022. The requirement of RPO ranged from 0.20 *per cent* in 2013-14 to 3 *per cent* in 2017-18. Based on the annual consumption of electricity, the obligation to purchase energy from solar sources, by GRIDCO vis-à-vis compliance is as below:

Table 2.2.2: Showing solar obligation and compliance to solar and non-solar energy by GRIDCO

Year	Obligation Solar (percentage of consumption)	Obligation Solar (MU)	Cumulative Installed Capacity (MW)	Compliance Solar (MU)	Percentage of Compliance Solar
2013-14	0.20	42.02	124.05	37.09	88
2014-15	0.25	58.89	131.55	59.78	102
2015-16	0.50	98.95	156.55	159.05	161
2016-17	1.50	353.10	176.60	231.80	66
2017-18	3.00	738.06	180.30	226.52	31

(Source: Records of OREDA/ GRIDCO/ GEDCOL)

_

⁴² Consuming 5 MW and above during 2010-2016; 1 MW and above during 2016-2020 from conventional sources

⁴³ 2010-11: 1.00, 2011-12: 1.3, 2012-13: 1.55, 2013-14: 1.80 2014-15: 2.05 and 2015-16 (up to July 2015): 2.3 per cent

⁴⁴ 2015-16: 3, 2016-17: 4.5, 2017-18: 7.5, 2018-19: 9.5 and 2019-20: 11 per cent

⁴⁵ Capacity Addition - 2013-14 : 27.5 MW, 2014-15:7.5 MW, 2015-16:25 MW, 2016-17:20.05 MW and 2017-18:3.7 MW.

Procedure for collection of information from various sources such as RE generating companies, obligatory entities, State Load Dispatch Centre, etc., on regular basis and compile such information to compute the compliance of RPO target by obligatory entities

The compliance was satisfactory in the years 2014-15 and 2015-16. However, as the RPO increased to 353.10 MU and 738.06 MU in 2016-17 and 2017-18 respectively, the compliance reduced to 66 per cent and 31 per cent in 2016-17 and 2017-18 respectively. The installed capacity did not increase at par with RPO percentage.

"On-Grid" Solar Projects

GoI initiated Jawaharlal Nehru National Solar Mission (JNNSM) in 2010. Under the mission, different schemes for development of Solar Parks, Grid Connected⁴⁷ Solar Photo Voltaic (SPV) projects, Rooftop Solar Photo Voltaic projects and off-grid solar programmes were launched by the GoI with the objective of generating 100 GW solar energy by 2022. GoI has been providing central assistance in terms of Generation Based Incentives⁴⁸ (2010-2013), Capital Subsidy⁴⁹ and loans under these schemes. Government of Odisha had set a target for addition of solar energy capacity of 2200 MW by 2022 in the State. Audit observed that, GoO could not implement any of the projects successfully or timely, as detailed below:

2.2.5.1 Non-establishment of Solar Park

Under JNNSM, MNRE, GoI, introduced (December 2014) "Development of Solar Parks and Ultra Mega Solar Power Projects (UMSPP)" of 500 MW capacity for creating a concentrated zone with required infrastructure for development of solar power generation projects by the prospective developers. The scheme period was 2014-19 within which MNRE, GoI would provide financial assistance of ₹ 20 lakh per MW or 30 per cent of the project cost, whichever is less. The timeline for completion of the solar park was 18 months from the issue of administrative approval by the MNRE, GoI.

GEDCOL requested (July 2015) MNRE, GoI for developing smaller solar parks of 20-100 MW capacity in multiple locations since acquiring landmass of 2500 acres⁵⁰ in single patch would be difficult. MNRE, GoI approved (October 2015) the request of GEDCOL for development of 1000 MW in different solar parks. GEDCOL submitted (March 2016) combined DPR of seven⁵¹ solar parks of 1000 MW. MNRE, GoI, however, accepted DPR for 650 MW only and instructed (April 2016) GEDCOL to submit complete revised DPR. Due to delay in identification of sites, GEDCOL could submit (April 2018) DPR for only six solar parks⁵² aggregating to 275 MW capacity with a project cost of ₹ 153.18 crore in Phase-I. It deposited ₹ 9.40 crore with Odisha Infrastructure Development Corporation⁵³ in July 2018 towards land cost. No further development on the matter had taken place till September 2018.

Electricity generating SPV power system that is connected to the utility grid

⁴⁸ The GBI would be equal to the difference between tariff determined by the CERC and the base rate of ₹ 5.50. GBI shall be payable for 25 years from date of commissioning

Fixed percentage of the capital cost (30 per cent)

⁵ acres of land required for 1 MW

Bhograi: 400 MW, Bahanaga: 250 MW and Keonjhar, Deogarh, Boudh, Kalahandi & Angul: 350 MW

Kadampal:24 MW, Junani & Ghulgulapadar:31 MW (Boudh district), Beldungri: 116 MW, Niladungari:57 MW and Kuturajori:47 MW (Sambalpur district)

A Government of Odisha undertaking, responsible for creating land bank and providing land for establishment of industries/ institutions

It was observed that though MNRE, GoI accorded approval for establishment of solar parks in October 2015 which were to be established within 18 months of approval, GEDCOL could not acquire land even after 34 months (up to September 2018). Further, Government had not constituted Odisha Renewable Energy Empowered Committee, as envisaged in the RE Policy, to monitor progress in execution of solar projects. As a result, no capacity addition could be made under UMSPP.

Government in Energy Department accepted (December 2018) the delay and attributed the same to difficulties in identifying suitable land.

2.2.5.2 Non-Implementation of Grid Connected Solar Photo Voltaic projects

The objective of the programme under JNNSM was to create renewable energy infrastructure, enable electricity distribution companies to procure power from RE sources and supplement the programme of Roof-Top Solar (RTS) plant on Government buildings. GoI released ₹ 38.10 crore in March 2015⁵⁴ in favour of Government of Odisha towards "Incentive for Grid connected Renewable Energy". Finance Department, GoO decided (November 2015) to invest the amount in Solar Power Plants through GEDCOL. GoO approved the proposal of GEDCOL to install 16.4 MW solar plant at land available at seven grid substations and generating sites⁵⁵ of Odisha Power Transmission Corporation Limited (OPTCL) as well as Odisha Hydro Power Corporation Limited (OHPC). It was observed that OPTCL granted (April 2018) permission for only three locations⁵⁶ on the grounds of its future expansion and OHPC for one location only, aggregating to 6.2 MW.

It was noticed that GEDCOL had neither taken steps to establish solar plants in agreed four locations nor had initiated action to acquire land at other suitable locations. Such inaction on the part of GEDCOL led to non-establishment of the proposed solar plants despite Central grant of ₹ 38.10 crore remaining unutilised for last three years (July 2018).

Energy Department stated (December 2018) that tender would be floated shortly. The fact, however, remained that capacity addition could not be made by GEDCOL to fulfil the target set by GoO.

2.2.5.3 Non-implementation of Solar City Programme

Case I: MNRE, GoI, launched (February 2008) a programme, namely, Development of Solar Cities. The broad objective of the programme was to encourage and assist Urban Local bodies to generate electricity from RE sources to meet their own requirements. MNRE, GoI, would provide assistance up to ₹ 50 lakh to each ULB, depending on population. The duration of the programme was five years *i.e.*, 2008-13. The interested ULBs were to submit proposals to MNRE, GoI, and upon approval, they were to submit a master plan within 12 months. The State Nodal Agency i.e., OREDA, would monitor the progress of implementation.

Under 13th Finance Commission award

Seven Locations: Rairangpur-1MW, Baripada-1.2 MW, Jayanagar-5.5 MW, New Bolangir-3.5 MW, Old Duburi-1.5 MW, New Duburi-2.5 and OHPC (Mukhiguda)-1.2 MW

Three locations: Baripada (5 acres-1MW), Jayanagar (10 Acres-2 MW) and New Bolangir (10 Acres-2 MW)

Only Bhubaneswar Municipal Corporation (BMC) expressed interest to implement the programme. MNRE, GoI, intimated (September 2009) BMC to submit proposal for release of funds for preparation of the Master Plan. BMC submitted the proposal in June 2011 through OREDA. MNRE, GoI, sanctioned ₹ 47.37 lakh and released ₹ 3.69 lakh (September 2011) for preparation of the Master plan.

BMC submitted the Master plan to MNRE, GoI, in May 2014 (after a delay of 20 months) and after complying with the observations of MNRE, GoI, submitted a revised master plan in March 2015 i.e., after lapse of two years of the programme period. BMC projected to generate 110.34 million units of electricity from RE sources. MNRE, GoI, had not approved the master plan as of July 2018.

Case II: MNRE, GoI, added (January 2014) a component namely, 'Model Solar City' in the Development of Solar City programme to be implemented by ULBs. MNRE, GoI, would provide ₹ 9.50 crore to each ULB for installation of RE generating devices in Government buildings. MNRE, GoI, sanctioned the proposal of OREDA (October 2015) to include Bhubaneswar under the program and sanctioned (February 2016) ₹ 9.50 crore. The master plan was, however, not approved by MNRE, GoI and hence, no funds were released under the programme.

BMC failed to implement the programme of generating power from RE sources despite assured financial assistance from GoI. Hence, the programme for Development of Solar Cities remained a non-starter in the State.

Government in S&T Department confirmed (December 2018) that GoI neither communicated formal approval of the master plan nor communicated reasons for not approving thereof. It was added that Model Solar City Programme was different from Development of Solar City programme and some of the projects had been implemented under the former.

Off-Grid Solar Projects 2.2.6

The State had created 16.7 MW capacity through implementation of various off grid solar application programmes during 2013-18, as shown in *Appendix* **2.2.1**. In this context, the following was observed:

2.2.6.1 Implementation of Rural Electrification programme

OREDA was to provide electricity to 485 villages⁵⁷ from RE sources during 2014-17. As of July 2018, OREDA could complete electrification of 340 villages and works for the remaining villages were under progress. OREDA awarded (December 2016) design, engineering and commissioning of Solar Photo Voltaic (SPV) standalone system⁵⁸ in 68 villages to M/s Gayatri Engineering Construction and Consultancy Private Limited (M/s Gayatri) at ₹ 19.55 crore with stipulation to complete the work by 22 May 2017, later extended up to September 2017. M/s Gayatri could complete electrification of only two villages by September 2017. OREDA cancelled and re-awarded the works of 51 villages in October 2017 to another firm at ₹ 13.65 crore and

Rural Electrification Corporation (under Deen Dayal Upadhyay Grameen Jyoti Yojana): 208 and GoI: 277

An independent solar power based electric system not connected with the power grid

dropped the works for the remaining 15 villages. The work was under progress as of July 2018. Audit observed that M/s Gayatri had earlier defaulted in execution of the project 'Electrification of Government Building' (June 2014). Despite unsatisfactory past performance, OREDA awarded the work to the same firm leading to non-completion of the work. Further, the Chief Executive, OREDA had not obtained the required Performance Security of ₹32.88 lakh from M/s Gayatri despite provision in the tender as well as in the work order.

S&T Department without offering any specific reply on awarding the work to M/s Gayatri despite its past poor performance, stated that the work order was cancelled. Regarding non-obtaining of Performance Security, the Department stated that M/s Gayatri was to deposit the amount within 20 days of issue of work order. Since the firm did not deposit within the due time, the work order was cancelled and ₹ 32.88 lakh was adjusted from the pending bills. The fact, however, was that OREDA had awarded the work to M/s Gayatri overlooking its unsatisfactory past performance and the work remained incomplete.

2.2.6.2 Delay in implementation of Solar Powered Pump for irrigation

MNRE, GoI launched (September 2014) Solar Pumping Programme for irrigation. GoI would provide financial assistance of 30 per cent of the project cost. The duration of the project was 24 months from date of sanction. MNRE, GoI, approved (December 2014) 2,560 projects at an estimated cost of ₹ 31.42 crore and released ₹ 9.34 crore (December 2014 and February 2015). Odisha Lift Irrigation Corporation Limited (OLIC) was to select beneficiaries and OREDA was to implement the project. The beneficiary list was to be furnished to OREDA by March 2016. Subsequently, the Directorate of Agriculture and Food Production (DA&FP) was also asked to select the beneficiaries. Both OLIC and DA&FP could select 2169 beneficiaries by November 2016. Of this, OREDA could commission 536 projects only (25 per cent) by December 2016. Due to non-completion of projects within the scheduled period, OREDA had to refund ₹ 2.76 crore to MNRE, GoI, in January 2017 after spending ₹ 6.58 crore. Thus, due to delay in identification of beneficiaries 1633 solar powered irrigation projects could not be commissioned in the State.

S&T Department stated (December 2018) that due to onset of monsoon and unsuitable field conditions, the remaining projects could not be completed within the stipulated period. The fact, however, was that the onset of monsoon was predictable. Lack of urgency to identify the beneficiaries had resulted in non-implementation of the projects.

2.2.6.3 Non-implementation of High Mast/ Street Lighting System

Block Development Officers (BDOs) of 10 Blocks of Mayurbhanj district placed (December 2016) ₹ 4.21 crore with OREDA for supply, installation and commissioning of 902 High Mast/ Street Lighting Systems. OREDA awarded (December 2016) the work to M/s Gayatri, despite its unsatisfactory performance in past, for ₹ 1.33 crore for 135 systems. The works were to be completed by March 2017. The firm had not commenced the work in any of the villages as of July 2018. OREDA had also not taken any steps for imposing penalty as per the terms of the provision of the agreement.

S&T Department stated (December 2018) that penalty amounting to ₹ 92,087 had been recovered from M/s Gayatri for 17 systems and orders for 118 systems had been cancelled. The fact, however, was that selection of a vendor overlooking its repeated unsatisfactory past performances resulted in noncompletion of works.

2.2.6.4 Non-delivery of solar lanterns

Director of Handicraft and Cottage Industries placed (January 2016) ₹ 4.01 crore⁵⁹ with OREDA for distribution of solar lanterns among artisans with a view to increase their productivity. OREDA floated open tender in January 2016 for supply, installation, commissioning and maintenance on standard rate contract basis of Solar Photo Voltaic System, which included solar lantern, for a period of one year. The validity of offer was one year from the date of opening of the technical bid i.e., up to 25 February 2017. The technical bids were opened on 25 February 2016 and 21 bidders were found eligible. Finance Bid of the eligible bidders were opened (18 May 2016) and price quoted by M/s Greenco System Private Limited at ₹ 2133 per lantern was the lowest. Apart from M/s Greenco, another firm viz., M/s Powertronix agreed to supply at the lowest price⁶⁰. Accordingly, OREDA empanelled these two firms for supply of solar lanterns.

OREDA placed (September 2016) work orders on both M/s Greenco and M/s Powertronix to supply 461 and 321 lanterns respectively, by 27 September 2016. M/s Powertronix expressed inability to supply the lanterns citing reason of short time for delivery. M/s Greenco supplied the lanterns in time. OREDA again placed (November 2016) on both the firms for supply of 1509 and 2698 lanterns respectively. This time also, M/s Powertronix expressed its inability (17 November 2016) to supply lanterns by December 2016. In spite of the repeated denial to supply the lanterns, OREDA once again placed (21 November 2016) work order for 4000 lanterns on M/s Powertronix. OREDA also placed work order (21 November 2016) on M/s Greenco for 4767 solar lanterns. As per the terms of the order, supply was to be completed by 21 December 2016. On the request of M/s Greenco, OREDA extended delivery period up to 15 May 2017. Greenco supplied 6329 out of 6737 lanterns⁶¹ by September 2017. On the other hand, M/s Powertronix neither supplied lanterns by the stipulated delivery period nor sought extension of time. Rather than issuing show cause notice on M/s Powertronix, OREDA issued another order on 21 February 2017, which the firm refused to comply citing that it had not ever accepted the supply order.

Audit noticed that M/s Powertronix had earlier refused twice in September 2016 and November 2016 to supply 321 and 2698 lanterns respectively. So, after November 2016 in view of its unsatisfactory performance in the past and failure to even commence supply by the stipulated delivery date and validity of offer (24 February 2017), OREDA should have cancelled the empanelment of M/s Powertronix and assigned the rest of contract to M/s Greenco. OREDA

^{₹ 2,57} crore (January 2016) and unspent balance of 2014-15 of ₹ 1.44 crore = ₹ 4.01 crore

Division of patronage had been disclosed at tendering stage. As per Clause 7.6 of the tender call notice, all successful bidders accepting L₁ price would be duly empaneled and arranged in the order of their quoted price as L₁, L₂, L₃ likewise and would execute the project at L₁ price.

M/s Greenco had not delivered 408 solar lanterns due to non-submission of list of beneficiaries by Director, Handicrafts and Cottage Industries. However, OREDA had issued work order for those.

failed in taking timely action for cancelling the order placed on M/s Powertronix and assigning the same to M/s Greenco. As a result, OREDA had to go for a fresh tender in March 2017 and the lowest price quotation found was ₹ 2894 per lantern, which was ₹ 761 (35 per cent) more than the previous lowest price. Based on the revised tender, OREDA placed supply order on four firms⁶² for 6698 lanterns of which 6513 lanterns were received by July 2018. Consequently, OREDA incurred an excess expenditure of ₹ 49.56 lakh as of July 2018.

Thus, injudicious decision on the part of OREDA in not cancelling the supply order to M/s Powertronix despite repeated non-compliance and not placing the same on M/s Greenco resulted in extra expenditure of ₹ 49.56 lakh.

S&T Department stated (December 2018) that since M/s Powertronix refused to supply citing less price, OREDA had no option but to invite fresh tender. The fact, however, remains that OREDA had not taken into consideration repeated refusal of M/s Powertronix before placing supply orders again and again on the firm. Further, the validity of offer of M/s Greenco was up to February 2017 and therefore OREDA should have placed order on M/s Greenco after receiving refusal from M/s Powertronix for the second time in November 2016 itself.

2.2.6.5 Arbitrary cancellation of lowest bidder

Chief Executive (CE), OREDA invited tender (January 2014) for rate contract for procurement, installation, commissioning and maintenance of solar photovoltaic systems including solar lanterns. OREDA rejected (February 2014) two bidders on technical grounds out of eight bids received. OREDA opened (February 2014) the price bids of the six bidders and made a comparative statement showing M/s Jain Irrigation as L₁ with rate as ₹ 2820 per solar lantern. The Financial Committee⁶³, in its meeting (3 PM on 24 April 2014) approved the bid of M/s Jain Irrigation Systems Limited, being the lowest bidder. Audit noticed another proceeding of meeting of the same Financial Committee in the file which was signed by all members of the Committee except AFA-cum-Under Secretary, S&T Department. The committee recommended cancellation of the financial bid of M/s Jain Irrigation as it had mentioned 'Taxes not applicable' in the price bid. Audit, however, observed from the records that M/s Jain Irrigation had clarified on 24 April 2014 (12.48 PM) that since their quoted price was inclusive of all taxes and duties, they had mentioned 'Taxes not applicable' in the price bid. The Financial Committee, however, did not consider the clarification of the firm and rejected the price bid. On rejection of the offer, the price quoted by M/s Shanti at the rate of ₹ 3336 per lantern became the lowest. The Financial Committee recommended (June 2014) to empanel bidders who could supply at the lowest price. In response, five out of six bidders agreed to supply at ₹ 3336 per lantern. OREDA procured 45483 solar lanterns and paid ₹ 15.17 crore during 2014-15 to 2016-17.

_

M/s Greenco Systems Pvt Ltd, M/s Jain Irrigation, M/s Kirti Solar and M/s Shanti Associates

Finance Committee comprised of Head of Regional Office, MNRE, Bhubaneswar; AFA-cum-Under Secretary to Government, S&T Department; Deputy Directors (Technical),; Chief Executive, OREDA

Audit observed that the proceedings of the Financial Committee was not conducted in a transparent manner since the two proceedings were contradictory to each other i.e. one proceeding qualified M/s Jain Irrigation as L₁ and the other rejected the bid of M/s Jain. Rejection of offer of M/s Jain was arbitrary since after receipt of clarification on the tax component, it was amply clear that the price quoted by the firm was the lowest. As such, rejection of the lowest bid in a purported proceeding of the Financial Committee and acceptance of higher price, OREDA incurred extra expenditure of ₹ 2.35 crore in procurement of 45483 solar lanterns. Further, rejection of the bid of M/s Jain Irrigation had not been made on sufficient premises since the clarification of the bidder on taxes and duties had not been considered at the time of evaluation of the bid

S&T Department stated (December 2018) that explanation had already been sought for from the concerned dealing officer for not bringing the clarification of M/s Jain Irrigation before the committee. The fact, however, remained that the tender committee had evaluated bids on the basis of incomplete documents leading to inappropriate rejection of valid bids, resulting in extra expenditure of ≥ 2.35 crore.

2.2.7 Non-Solar Energy

2.2.7.1 Non-Solar RPO Compliance

As per Odisha RE Policy 2016, the target for capacity addition in Non-Solar was 550 MW⁶⁴ by 2022 in addition to the existing capacity of 108.55 MW. The requirement of RPO in respect of non-solar energy ranged from 1.60 *per cent* in 2013-14 to 4.50 *per cent* in 2017-18. Based on the annual consumption of electricity, the obligation to purchase energy from non-solar sources by GRIDCO is as below:

Table 2.2.3: Showing non-solar obligation and compliance to solar and non-solar energy by GRIDCO

Year	Obligation Non-Solar (percentage)	Obligation Non-Solar (MU)	Cumulative Installed Capacity (MW)	Compliance Non-Solar (MU)	Percentage of Compliance Non-Solar
2013-14	1.60	336.13	108.55	336.57	100
2014-15	1.80	424.00	108.55	286.58	68
2015-16	2.50	544.23	108.55	287.1	53
2016-17	3.00	706.20	108.55	297.08	42
2017-18	4.50	1107.09	108.55	317.79	29

(Source: Records of OREDA/GRIDCO/ GEDCOL)

From 2013-14 to 2017-18, there was no addition to the non-solar capacity. Also, the compliance consistently decreased from $68 \ per \ cent$ in 2014-15 to 29 per cent in 2017-18. The RE policy of 2016 envisaged the following addition (in MW): Wind -200, Small Hydro -150, Biomass -180, Waste to Energy (WTE) -20. Since 2013-14, the Government had not made any addition to the existing capacity.

⁶⁴ Wind – 200 MW, Small - 150 MW, Biomass - 180 MW and WTE - 20 MW

2.2.7.2 Wind Energy

As per the RE Policy, 2016, State would install 200 MW capacity plants to generate energy from wind power by 2022. Against this, no capacity addition had been made as of July 2018. Audit observed the following.

• Non-implementation of National Wind Resource Assessment Programme: Centre for Wind Energy Technology (CWET) identified (2011-13) 20 locations in the State for installation of Wind Monitoring Stations (WMS) to assess the wind resources. OREDA installed (2011-15) WMSs in 10 locations at an expenditure of ₹ 1.63 crore⁶⁵. CWET approved (July 2015) establishment of wind power project at one site⁶⁶ and hybrid systems at two sites⁶⁷. OREDA had, however, not invited expression of interest for selection of firms even after more than two years of approval of potential sites as of July 2018.

S&T Department stated (December 2018) that Paradip, being on the sea coast and prone to cyclonic disturbances, would require additional investment for safety of the plant and machinery. It further stated that Odisha was considered to be non-windy state for wind power generation as transpired from state- wise target allocation done by MNRE till 2022 wherein no target was kept for Odisha out of 60,000 MW for the entire country. The fact, however, is that a target of 200 MW was set under the RE Policy 2016 to generate power from wind sources

2.2.7.3 Small Hydro Electric Projects (SHEP)

As of 2009, generating capacity of Small Hydro Electric Projects (SHEP) stood at 58.15 MW. As per the RE Policy, 2016, State was to create 150 MW capacity by 2022. Against this, no capacity addition had been made as of July 2018.

Audit noticed that GoO had framed guidelines in 2003 for setting up of Micro/Mini/ Small⁶⁸ hydro-electric projects. As per the guidelines, the EIC, (Electricity) would advertise every year (January) seeking developers for the feasible SHEPs. Besides, the interested developers may identify, investigate, prepare pre-feasibility report of potential sites and seek approval of the Government. If an allotted project fails to achieve financial closure within six months of notification of RE Policy 2016, it would be liable for cancellation. In this respect, Audit observed the following:

• EIC had identified 69 sites feasible for SHEPs prior to 2013-14. Government executed Memorandum of Understanding (MoUs) (September 2005 to October 2016) with six⁶⁹ developers. Later, EIC recommended (May 2018) cancellation of five MoUs due to non-achievement of financial closure by the concerned developers. The remaining one⁷⁰ project was pending for approval of the Department of

⁶⁵ CWET (renamed as National Institute of Wind Technology): ₹ 0.64 crore and GoO: ₹ 0.99 crore

⁶⁶ Paradip (Jagatsinghpur)

⁶⁷ Dhilipanbandha (Rayagada) and Paradip (Jagatsinghpur)

⁶⁸ Hydroelectric scheme with total installed capacity up to 100 KW (Micro), 2000 KW (Mini), 25 MW (Small)

Kanpur, Lower Indra, Banjhari, Indravati, Raniturga, Hatipathar

⁷⁰ Indravati

Water Resources, Government of Odisha as of July 2018. The EIC, however, did not take any steps for implementation of remaining 63 projects for reasons not on record.

In respect of self-identified projects, developers had expressed interest in 114 projects. Application for 102⁷¹ projects were cancelled/ recommended for cancellation (July 2013 to May 2018) since the developers failed to achieve financial closure within six months of the issue of the RE Policy 2016. Two⁷² projects were under progress and the remaining 10⁷³ projects could not be executed due to subsequent decision to execute these under multipurpose projects, non-obtaining of clearance and non-receipt of DPR, etc., by EIC as of July 2018.

It is evident from the above that the efforts of GoO in tapping hydel resources were deficient. As a result, no capacity addition could be made after 2009. In reply (December 2018), S&T Department accepted attributing it to delay in approval of project proposal by State Technical Committee and compliance to STC by the project developers.

2.2.7.4 Biomass

As per the RE Policy, 2016, State would install 180 MW capacity biomass plants by 2022. There was, however, no addition during 2015-18 to the 50.4 MW capacity, which was installed in 2013. It was noticed that Government released (March 2014) ₹ 3.50 crore to OREDA to conduct resource assessment studies and identification of catchments for development of biomass based power projects. OREDA had not taken any steps in this regard. As a result, no capacity for generation of electricity from biomass could be added and the entire amount was lying unutilised (July 2018).

The State Government in December 2018 stated that in the case of biomass also, MNRE had kept no target for Odisha out of 10,000 MW allotted for entire country which implied that Odisha was considered as a less potential state in biomass sector. However, the rice millers had been encouraged for setting up of captive rice husk based power project. Six rice millers had installed rice husk based biomass power projects with a total capacity of 3.415 MW for self-consumption. The fact, however, is that a target of 180 MW was set under the RE Policy, 2016 to generate power from biomass.

2.2.7.5 Waste to Energy (WTE)

As per the RE Policy, 2016, State would create 20 MW capacity to generate energy from waste by 2022. Against this, no capacity addition could be made as of July 2018.

It was noticed that under the RE Policy, the ULBs would select the project developer and allot projects. OREDA, in liaison with the ULBs, would facilitate the process for supply of solid waste to the developers. Of the 112 ULBs in the State, none of the ULBs had set up plants for generation of energy from waste. BMC had executed (May 2014) an agreement with M/s Essel Infra Project Limited for establishment of 11.5 MW capacity plant under

Cancelled: 82, recommended for cancellation: 20

Lower Baitarani and Sapatdhara

Kharag-I, II, IIA & III, Salki-I,II & III, Cheligada, Dumajhori and Bargarh Head Regulator

PPP mode, the same could not be set up due to resistance of the local people. BMC also did not identify any alternate site for the plant.

Thus, the objective of generating energy from waste could not be achieved due to failure of BMC in identifying sites for the plant. S & T Department did not furnish any reply.

2.2.8 Conclusion

The Renewable Purchase Obligation fixed for the large consumers of electricity could be complied only in 2014-15 and 2015-16 in respect of solar energy and only in 2013-14 in respect of non-solar energy. The reason for non-compliance was non-finalisation of the protocol to identify large consumers to comply the obligation.

In the RE Policy of the State, the target to add RE capacity was set at 2750 MW, to be achieved by 2022. Against this, RE capacity of the State stood at 195 MW at the end of 2018, which was 7.09 *per cent* of the target. RE capacity (195 MW) constituted 2.66 *per cent* of the total power generating capacity from RE and non-RE (7338 MW) of the State.

Though Government of Odisha had set a target for addition of solar energy capacity of 2200 MW by 2022 in the State, it could achieve only 71.75 MW by the end of 2018. The Government failed to implement the 650 MW Ultra Mega Solar Power Projects even after 34 months of approval due to difficulties in identifying suitable land. Inaction on the part of GEDCOL led to non-establishment of the proposed solar plants despite Central grant of ₹ 38.10 crore remaining unutilised for last three years (July 2018). Solar City and Model Solar City programme also could not be implemented in the state since September 2011 and October 2015 respectively.

RE Policy envisaged to generate 200 MW from Wind Energy, 150 MW from Small Hydro Electricity Projects and 180 MW from Biomass by 2022. No project had, however, been implemented due to lack of efforts by the Energy Department and OREDA.

In essence, achieving the target of addition of RE capacity of 2,750 MW by 2022 remained a distant goal. It could be gauged from the fact that Odisha ranks 21st in exploring renewable among the 29 States.

Electronics and Information Technology Department

2.3 Development of Infocity-II-IT-SEZ

As per the Special Economic Zone (SEZ) Act, 2005, SEZ is a specifically demarcated zone for conducting business activities governed by separate laws and rules. The objective of establishing SEZ is to promote trade and business by offering concession/ relaxation in tax, cess, import, export, etc. The Odisha Industrial Infrastructure Development Corporation (IDCO) is primarily responsible for development of industrial infrastructure in the State. Electronics and Information Technology (E&IT) Department in the Government of Odisha requested (May 2006) IDCO to develop an Information Technology (IT) based SEZ named, Infocity-II- IT SEZ. Accordingly, IDCO

requested (August 2006) GoI for approval of establishment of SEZ in Bhubaneswar exclusively for IT industries. The objective of establishing IT-SEZ were to attract investment in IT Sector to the State, create 28,000 direct/indirect employment opportunities and achieve export turnover of ₹ 6,600 crore by 2019.

GoI while granting (October 2006) approval for establishment of SEZ stipulated that the project should be completed within three years *i.e.*, by October 2009 and at least one unit in the SEZ has to commence production within the stipulated period. GoI, however, extended the schedule up to April 2015 on the request of IDCO as completion of land acquisition as well as commencement of business in SEZ was not possible within October 2009. Upon acquisition of contiguous land parcel of 262.57 acres and request of IDCO, GoI notified the SEZ in January 2011. E&IT Department (GoO) provided ₹150 crore during 2008-18 to IDCO towards land cost and construction of infrastructure like, road, boundary wall, water supply facility, uninterrupted power supply, *etc*. As of March 2018, IDCO had utilised the entire amount⁷⁴.

Audit of E&IT Department was conducted during June to August 2018 with the objective of assessing status of development of Infocity-II-IT-SEZ and achievement of envisaged objectives. Audit findings are detailed in the subsequent paragraphs.

2.3.1 Deficient planning

Audit noticed following deficiencies in planning and development of Infocity-II-IT-SEZ:

- Delay in provision of funds: IDCO was to bear the cost of development of Infocity-II-IT-SEZ from its own source. Later in July 2008, State Government viewed that loading the entire cost of infrastructure on the project would make the project commercially unviable. Therefore, the State Government decided (July 2008) to bear the cost of external infrastructure like roads, sewerage system, electrical connections and lighting system, boundary wall, etc., and decided to release ₹ 150 crore for the purpose. E & IT Department, however, made provision of only ₹ 2 crore in its budget of 2008-09, which was released to IDCO in January 2009. Further, the budgetary provisions for the remaining ₹ 148 crore was made in the budgets 2009-10 to 2017-18 and released to IDCO thereafter. As, the SEZ was to be be completed within three years, delay in finalising sources of funds delayed project implementation. Thus, failure of IDCO in finalizing source of fund coupled with release of funds by the State Government on piece meal basis delayed completion of the SEZ.
- Delay in Acquisition/ Alienation of land: Though land measuring 262.57 acres for SEZ was alienated by October 2011, private land measuring 27.282 acres for external road linkage was acquired only by July 2015. It was noticed that though IDCO placed requisition for private land in July

-

Acquisition/alienation of land (₹ 75.42 crore), construction of infrastructure like, road, boundary wall (₹ 31.79 crore), water supply facility (₹ 1.04 crore), uninterrupted power supply (₹ 47.19 crore), and preliminary expenses (₹ 5.15 crore). Additional funds (₹ 10.59 crore) was met by IDCO

2009/November 2010, the Land Acquisition Officer, Khurdha could acquire land during November 2014 to July 2015 *i.e.*, after lapse of four to five years.

Preparation of master plan: IDCO planned to execute the industrial infrastructure project with broader area as Info valley including Integrated Township⁷⁵ and Infocity-II IT-SEZ. It felt there was need for a master plan and design to be prepared by a firm of international repute and experience in order to attract global investments. IDCO engaged (December 2013) an international company at a cost of ₹ 3.24 crore⁷⁶ to prepare a master plan by July 2014. The company submitted the master plan in March 2016 i.e., with a delay of almost two years. The Chief Secretary observed (March 2016) that the master plan was not in synchronous with Comprehensive Development Plan (CDP) of Bhubaneswar city. E&IT Department also observed (September 2016) that the master plan lacked in e-waste management plan. Due to these shortcomings, IDCO did not accept the master plan. Meanwhile, the company had been paid ₹3.08 crore up to January 2016. Thus, delay in preparing the master plan coupled with a defective master plan resulted in delaying the project implementation and the expenditure of ₹3.08 crore had become infructuous.

The slow approach to the execution of work as evident from the pace of release of funds as well as indecisive approach in preparing master plan of the Infocity-II-IT SEZ delayed the project failing to lure the prospective investors. Further, due to delay in framing SEZ policy and absence of proper measures as per the Information and Communication Technology (ICT) policy, the State failed to attract investments to the Infocity-II-IT-SEZ, as detailed in the following paragraphs.

2.3.2 Investment promotional measures

Apart from infrastructure facilities, existence of proper business ecosystem provides impetus for investment. In that direction, SEZ had been conceptualised guaranteeing some benefits to investors. Audit observed the following deficiencies in the investment promotion measures by the State Government:

• **Delay in framing SEZ policy:** GoI enacted the SEZ Act in 2005 and framed SEZ Rules thereunder in 2006. The SEZ Act envisaged that State Governments, desirous of establishing SEZ, were to frame SEZ policy outlining nature and extent of exemption from taxes or other incentives to be granted. E&IT Department informed (June 2008) IDCO to prepare a draft SEZ policy. IDCO, however, failed to prepare the draft policy. In June 2015, Industries Department in the GoO issued SEZ policy outlining incentives available for the investments made in SEZ. Thus, there was inordinate delay in framing an SEZ policy by the State resulting in lack of clarity about investment by

Arrived based on exchange rate of Singapore Dollar with Indian Rupees at the rate of ₹ 49.82 on 20 December 2013 (first tranche of instalment).

Incubation towers, office complex, land for hotels, commercial facilities and other supporting public utilities

prospective IT companies. In fact, by 2011, nine States in India had already framed SEZ policy. In absence of an SEZ policy, IDCO could not provide assurance to investors (April 2010) about specific incentives to be granted in the event of their investments in SEZ. Thus, delay in framing SEZ policy was one of the major hindrances in luring investors to the State.

Thus, out of total notified area for Infocity-II-IT SEZ of 262.57 acres, only 50.92 acres was allotted to one investor.

2.3.3 Non-achievement of envisaged objectives of Infocity- II- IT- SEZ

The main objectives of establishing SEZ *viz.*, establishment of IT companies in the State, export turnover and generation of employment had limited achievement, as shown in the Table 2.3.1 below:

Table 2.3.1: Achievement vis-à-vis Target

Particulars	Target	Achievement	Percentage of achievement
Area to be leased out to business houses (acres)	262.57	50.92	19.39
Export during 2014-19 (₹ in crore)	6600	508.18 (up to 2017-18)	7.70
Employment:			
-Direct	14000	1209	8.64
-Indirect	14000	311	2.22
-Total	28000	1520	5.43

(Source: Information furnished by IDCO)

It may be observed from the above table that the basic objectives of establishing SEZ was yet to be achieved even after seven and half years of notification (2011). While it was noted that 205 SEZs notified by the Ministry of Commerce and Industry, GoI under the SEZ Act, 2005 were operational as of March 2018. Of this, 22 SEZs specific to IT/ ITES promoted by different State Governments were operational housing several IT companies. Though Infocity-II was notified in January 2011 as an IT SEZ, the same was, however, running with only one IT company⁷⁷, utilising only 19.39 *per cent* of the earmarked area.

Delay in establishing the SEZ, non-framing of SEZ policy and inadequate efforts for attracting investment were some of the factors responsible for the limited achievement of Infocity-II-IT-SEZ. As a result, the benefits intended to accrue to the State in terms of industrialisation, employment, export turnover, *etc.*, was yet to be realised despite incurring an expenditure of ₹ 150 crore for establishing the IT-SEZ.

.

⁷⁷ Infosys Technologies Limited

2.4 Loss due to non-realisation of dues from tenants

Failure in timely raising of bills in terms of provisions of agreement, lack of monitoring in billing and collection and non-invoking of OPDRA Act by OCAC, led to loss of ₹ 2.23 crore.

Odisha Computer Application Centre (OCAC) constructed a building of 15,800 sqm plinth area in February 2014. As per the Information and Communication Technology Policy (ICT) 2014⁷⁸; the space was to be used by IT enterprises on rental basis.

OCAC had allotted 5,620 sqm space to 64 IT/ Information Technology Enabled Services companies during March 2014 to December 2017. As per the agreements with the tenants, bills towards rent, maintenance and air conditioning (AC) charges were to be raised on monthly basis. The tenants were to pay the bills on or before fifth of succeeding month. In case of default, OCAC was to charge interest at the rate of 12 *per cent* per annum on the defaulted amount. OCAC would recover outstanding dues, as a public demand, under the provisions of Orissa Public Demands Recovery (OPDR) Act, 1962.

It was noted (December 2017) that OCAC raised bills with delays ranging from 2 to 13 months. As a result, outstanding dues from 64 tenants stood at ₹ 8.35 crore as against total claims of ₹ 10.97 crore as of December 2017. Further, OCAC neither reminded the defaulting tenants to pay their outstanding dues nor charged interest in the subsequent bills. As of December 2017, 26^{79} out of 64 tenants had left the premises without paying their outstanding dues of ₹ 2.23 crore⁸⁰ (*Appendix 2.4.1*). The GM, OCAC had, however, not invoked provisions of OPDR Act for recovery of outstanding dues. Thus, there is remote chance of recovering outstanding dues.

Thus, failure in timely raising of bills in terms of provisions of the agreements with the tenants, lack of monitoring in billings and collection and non-invoking of OPDR Act by OCAC, led to loss of ₹ 2.23 crore.

Department stated (June 2018) that they were considering to invoke provisions of OPDR Act. The fact, however, was that the provisions of OPDR had not been invoked in the last three years, and now chances of recovery of the outstanding dues are remote.

Policy resolution issued (April 2014) by Department of Information Technology, Government of Odisha

⁷⁹ 2014-15 (Two tenants): ₹ 69,167; 2016-17 (22 tenants): ₹ 1,92,53,914 and 2017-18 (Two tenants): ₹ 30,04,505

⁸⁰ Total dues: ₹ 2,42,83,353 less dues cleared: ₹ 19,55,767

2.5 Undue favour of ₹ 2.32 crore to vendor in payment of license fee

Odisha Computer Application Centre paid ₹ 2.32 crore as license fee for use of e-despatch system despite being the copyright holder of the product. This amounted to undue favour to the vendor.

As per section 17 (d) of the Copyright Act 1957, in case of a Government work, Government shall, in the absence of any agreement to the contrary, be the first owner of the copyright therein.

Panchayati Raj and Drinking Water (PR&DW) Department developed (2008) an e-Despatch system through Software Technology Park of India (STPI) for despatching letters through electronic media.STPI had developed the system and handed over (July 2008) the source code⁸¹ of the system to PR&DW Department. Subsequently, Odisha Computer Application Centre (OCAC), being the Technical Director of Electronics and Information Technology (E&IT) Department assumed (2009) ownership of the system. OCAC obtained copyright of the system from the Registrar of Copyrights in May 2013.

E&IT Department decided (March 2011) to introduce enterprise version of the e-Despatch system⁸² in field offices *i.e.*, Blocks, Tahasils, District Headquarters and Directorates. OCAC engaged (August 2012) M/s Cybertech Software Multimedia Limited (CSM) for the development of the system. As per the Service Level Agreement (SLA) with CSM, cost of implementation at each directorate level offices and subordinate offices was ₹ 10,000 and ₹ 7,500 respectively. The cost included ₹ 5,000 towards license fee for each directorate and subordinate offices and the remaining amount towards implementation & training cost. During 2012-17, CSM installed e-Despatch system in 4646 offices and was paid ₹ 2.32 crore towards one time license fee.

It was noted (December 2017) that the e-Despatch system had been developed only for the State Government and therefore, OCAC being the Technical Directorate of IT Department had obtained copyright of e-Despatch in May 2013. Hence, payment of license fee to CSM was irregular and amounted to undue favour to CSM.

OCAC stated (March 2018) that a Committee of Secretaries⁸³ had fixed (March 2011) cost of implementation including training and handholding for Directorate level offices and subordinate offices at ₹ 10,000 and ₹ 7,500 respectively. The cost was broken as cost of implementation as ₹ 5,000 for each of the offices and the remaining amount *i.e.*, ₹ 5,000 and ₹ 2500 as training & hand holding cost for Directorate level offices and subordinate offices. In order to make distinction between different nature of cost, the cost of implementation was named as License fee.

The reply is not based on facts since the Committee of the Secretaries had fixed two types of cost viz., (i) one time license fee and (ii) implementation &

A computerised system used for despatching letters through email, FAX, hosting in websites and tracking outgoing communications

A text listing of commands to be compiled or assembled into an executable computer

⁸³ Secretaries to the Government in Home, Rural Development, Panchayatiraj, Electronics & Information Technology Departments and the Director, International Institute of Information Technology

training cost. Further, the definition of license fee cannot be different from the legally defined one, unless otherwise a separate meaning is mentioned in the agreement. The agreement with CSM, however, does not mention anything to that effect.

Thus, payment of license fee of ₹ 2.32 crore for use of e-despatch system despite being the copyright holder amounted to undue favour to the vendor.

The matter has been reported (May 2018) to Government, reply is awaited (March 2020).

Rural Development Department

2.6 Non-recovery of penalty/ liquidated damages

The Executive Engineers did not recover penalty/ liquidated damages amounting to $\overline{<}$ 9 crore from the contractors upon termination of contracts on account of failure of the contractors in timely completion of works.

The Rural Development (RD) Department, Government of Odisha is responsible for construction of roads in rural areas under Pradhan Mantri Gram Sadak Yojana (PMGSY). Clause 52⁸⁴ of the general conditions of contract (GCC), *inter alia*, provided that a contract was liable for termination for unauthorised stoppage of work for 28 days by a contractor. In that case, the contractor was liable to penalty of 20 *per cent* of the cost of the balance work. Further, Clause 44.1 of GCC provided that liquidated damage (LD) at the rate of one *per cent* of initial contract prices should be withheld per week for not achieving the milestones/ delay in completion of work.

Audit observed (May 2015-August 2018) that the Executive Engineers (EE) of four⁸⁵ Rural Works Divisions, had awarded 17 road construction works⁸⁶ at ₹51.67 crore to nine contractors during 2008-11. The stipulated dates of completion were between March 2009 and October 2011. The contractors failed to complete the work as per the schedule, despite issue of a series of notices⁸⁷ by the EEs. This amounted to fundamental breach of contract by the contractors. The EEs proposed to terminate the contracts between 28 March 2009 and 13 September 2013. Accordingly, the Committee of Chief Engineers terminated (May 2009 - October 2014) all the contracts under Clause 52.2 of GCC. As on the date of termination, the contractors had executed works

_

Fundamental breach of contract includes: the contractor stops the works for 28 days; the contract fails to correct a defect within a reasonable period of time; the contractor has delayed the completion of work by the number of days for which maximum amount of liquidated damage can be paid, *etc*.

⁸⁵ Jagatsinghpur, Kendrapara-I, Puri and Rourkela

RW Division, Jagatsinghpur: Four road works under package No.OR-12-43(A), OR-12-65, OR-12-71 and OR-12-57; Kendrapara-I: Four road works under package No.OR-16-66, OR-16-108 and OR-16-126; Puri: Two road works under package No.OR-26-44 (B) and OR-26-145; Rourkela: Seven road works under package No.OR-30-ADB-13-11, OR-30-ADB-13-108, OR-30-ADB-13-119, OR-30-ADB-13-140, OR-30-70A/VII and OR-30-123

⁸⁷ Jagaatsinghpur: 14-12-2009 to 08-08-2013, Kendrapara-I: 07-05-2012 to 22-03-2014, Puri: 21-08-2008 to 08-04-2012 and Rourkela: 01-03-2011 to 15-09-2014

valued at ₹ 16.58 crore (32 *per cent*) against awarded cost of ₹ 51.67 crore. The incomplete works valuing ₹ 35.09 crore were awarded (August 2013 to November 2016) afresh for ₹ 48.04 crore resulting in additional expenditure of ₹ 12.95 crore.

It was noted that an amount of $\stackrel{?}{\stackrel{?}{?}}$ 12.17 crore was recoverable from contractors towards penalty/ LD. Of this, divisions had retained $\stackrel{?}{\stackrel{?}{?}}$ 1.64 crore towards security/ miscellaneous deposits and recovered (May 2011 and August 2018) another $\stackrel{?}{\stackrel{?}{?}}$ 1.53 crore. Thus, $\stackrel{?}{\stackrel{?}{?}}$ 988 crore remained unrecovered from the contractors as of July 2018 *(Appendix 2.6.1)*. The EEs had not taken any action for recovery of penalty/ LD.

Thus, due to inaction of the EEs⁸⁹ to recover penalty/ liquidated damages, the contractors were unduly benefited by \ge 9 crore.

The EEs stated (July/ August 2018) that penalty/ LD would be recovered from the contractors.

The matter was reported (September 2018) to Government; reply is awaited (March 2020).

2.7 Unfruitful expenditure of ₹ 5.31 crore

Taking up of PMGSY road works without ensuring availability of land resulted in midway closure of works as well as rendering total expenditure of \mathfrak{T} 5.31 crore infructuous.

As per Paragraph 8.4 of PMGSY guidelines, while commencing preparation of the Detailed Project Report (DPR), the most suitable alignment of roads should be determined and issues concerning availability of land and forest clearance should be sorted out. Further, Paragraph 3.2.3 read with paragraph 3.4.16 of OPWD Code provides that survey and investigation are to be done for preparation of DPRs.

In a test check of 15 out of 55 works (27 per cent) awarded by Executive Engineer (E.E) Rural Works (RW) Division, Puri, it was noticed (May 2018) that Survey/ investigation or consultation with the affected Departments had not been done before execution of works. As a result, three roads (16.995 Kms) could not be completed after spending ₹ 5.31 crore as of May 2018, which deprived 4834 people of six habitations of all-weather road connectivity, as discussed below:

• In case of 'Rural Development (RD) road to Ura village'⁹⁰, the passage of road included four such plots⁹¹ which had been acquired by the Government earlier for the proposed Vedanta University. The Supreme Court had also ordered for maintaining *status quo* on the plots in January 2011. The DPR prepared in February 2011 was, however, silent about the availability of land. The EE awarded the work based on the faulty DPR in

⁸⁸ ₹ 12.17 crore-(₹ 1.64 crore+₹ 1.53 crore)

Jagaatsinghpur: Manoranjan Pattnaik, Kendrapara-I: Girish Chandra Ray and Nalinikanta Senapati, Puri: Anadi Charaan Sahoo and Panchanan Mohanty and Rourkela: Kishore Kumar Mishra

A link road connecting to Ura village/ habitation with an existing RD road

⁹¹ Plot Nos. 608, 763, 717 and 765

April 2013 for ₹ 5.41 crore. During the course of execution of works, the concerned Land Acquisition Officer (LAO) brought the status of land and orders of the Supreme Court to the notice of the EE in May 2014, to stop further construction. By that time 50.6 per cent work valuing ₹ 2.59 crore had been completed. The EE, however, continued execution of works valuing ₹ 1.79 crore thereafter. As of March 2017, earthwork/ bitumen work over entire stretch of 9.74 Km was done at a cost of ₹ 4.38 crore. This included earthwork of 1.94 Km over the disputed plots. Due to non-availability of land, the EE finally closed the work in May 2017. Thus, preparation of a DPR and executing the work without considering availability of land resulted in rendering expenditure of ₹ 4.38 crore infructuous. Besides, the intended objective of providing all weather road connectivity to Ura village could not be achieved.

- In case of road work 'RD Road to Satipur', the DPR prepared by the EE in September 2012, indicated availability of land. Accordingly, the EE awarded (March 2015) the work for ₹ 3.38 crore. After commencement of work, the LAO informed (May 2015) that land on which the new road under PMGSY was constructed in village Thorab and Nalihana, had already been acquired by the Collector, Puri for Vedanta University. Hon'ble Supreme Court had also directed to maintain *status quo* on the land. This indicated that the DPR was prepared without any assessment/ survey about the availability of the land. Thereafter, the EE stopped (July 2015) the work and the contract was closed (February 2017). By that time, an amount of ₹ 54.78 lakh had been spent, which became infructuous.
- In case of road work 'RD road from N.J Sadak to Karamala Bhoipada', it was mentioned in the DPR (October 2008) that the existing entire road was low lying and getting submerged in rainy season. The EE, awarded (September 2009) the work for ₹1.74 crore to be completed by 6 September 2010. Subsequently, on the ground of water logging, the EE allowed (September 2011) extension of time up to 31 March 2012. After execution of earthwork for 1.2 km, the contractor stopped the work on 10 November 2012. Subsequently, the EE submitted (November 2014) the closure proposal stating that the site was a low lying area and used to get water logged about 11 months a year. Thus, status of the land as mentioned in the DPR was not based on proper survey and investigation. By the time of closure of the project, ₹38 lakh (23 per cent of the total amount) had been spent. As the work has been left incomplete since 2012, expenditure of ₹37.51 lakh incurred thereon has become infructuous.

Thus, deficient survey and investigation of the work site before taking up the road work had resulted in expenditure of ₹ 37.51 lakh becoming infructuous. Besides, people of the targeted habitations continued to be deprived of all-weather connectivity to the Karamla market centre and Brahmagiri Block headquarter.

It is evident from the above that required survey and investigation had not been carried out for preparation of DPR regarding availability of land before taking up of the road work. As a result, total expenditure of ₹ 5.31 crore became infructuous.

The EE, while admitting the fact, stated (May 2018) that Government was exploring alternative alignment to provide connectivity to Ura and Satipur villages. The reply, however, does not clarify the fact that road works were taken up without ensuring availability of land rendering expenditure incurred infructuous. Also, in case of RD Road to Ura village, the EE did not pay heed to the LAO's request in May 2014 to stop the work, wherein ₹ 1.79 crore could have been saved, by stopping the work, then and there.

The matter was reported (September 2018) to Government, reply is awaited (March 2020).

Panchayati Raj and Drinking Water Department

2.8 Misappropriation of Government money

Deficient internal control and non-reconciliation of bank pass books with cash books led to misappropriation of Government money of ₹ 1.03 crore.

As per Rule 37 of OTC Volume I, all monetary transactions are to be entered in the cash book as soon as they occur and attested by the head of the office as a token of check. The cash book is to be closed regularly and at the end of each month, the head of the office is to verify the cash balance in the cash book and record a signed and dated certificate to that effect. Further, Panchayati Raj Department instructed (July 2012) that reconciliation of office cash book with bank pass-book was to be made in the 1st week of every month by the District Panchayat Officer (DPO) in case of District Panchayat Office and a certificate to that effect was to be recorded in the cash books.

Test check of records at DPO, Nuapada revealed (September 2017) that during November and December 2016, a Senior Clerk of DPO, Nuapada had transferred ₹ 7,08,550 from State Bank of India (SBI), Nuapada to his Personal Savings Bank Account in Central Bank of India (CBI), Nuapada by presenting two fraudulent cheques. He manipulated the cheques by adding the figures on the left side of the amount already written on the body of the cheques, before presenting the same to the bank. He showed a sum of ₹8550 in the cash book and misappropriated the balance amount. Further, an amount of ₹ 78.72 lakh was drawn (January 2017) from the treasury on account of TA/DA bill, etc. From this amount, ₹ 68.72 lakh was deposited on 27 January 2017 in Central Bank of India (CBI), Nuapada in DPO's official Account. The balance amount of ₹ 10 lakh was deposited in the personal account of the Sr. Clerk in the same bank by direct transfer credit. The State Bank of India had intimated the DPO about the fraud on 15 February 2017. The DPO then reconciled the cash book balances with bank pass book balances and found that the Sr. Clerk had misappropriated ₹ 17.00 lakh. He lodged (28 February 2017) an FIR against the Sr. Clerk for misappropriation of Government money and subsequently suspended the official.

On the order (28 February 2017) of Collector, Nuapada, the Sub-Collector verified the transactions of SBI, Nuapada for the period from January 2014 to February 2017. He reported (March 2017) that out of ₹1.47 crore withdrawn

from SBI Account, ₹0.75 crore had been misappropriated. This misappropriated amount included ₹ 7 lakh transferred from SBI to the Sr. Clerk's personal account at CBI, Nuapada. The Committee determined total amount of misappropriation at ₹ 0.85 crore by taking into account fraudulent direct transfer credit of ₹ 10.00 lakh to the CBI Account.

It was further noticed during audit that the DPO had withdrawn ₹ 0.18 crore from seven accounts of Utkal Gramin Bank (UGB), Nuapada during May 2014 to January 2016. But the said amount had not been entered in the respective cash books. The amounts were withdrawn by the Senior Clerk and a Peon of the DPO office. The break-up of total misappropriated amount is given in the following table.

Table 2.8.1: Statement showing details of amount misappropriated

Date of drawal	Amount misappropriated (in ₹)	Designation of the Official involved
21 November 2016	200000	Senior Clerk
16 December 2016	500000	Senior Clerk
27 January 2017	1000000	Senior Clerk
06 January 2014 to 14 February 2017	6816688	Senior Clerk
08 December 2014 to 13 February 2015	42000	Peon
12 May 2014 to 04 November 2015	275000	Senior Clerk Peon
10 November 2015 to 14 December 2015	92000	Senior Clerk Peon
30 October 2014 to 12 January 2016	296500	Peon
11 April 2015 to 18 August 2015	716000	Senior Clerk Peon
24 March 2015 to 05 December 2015	395500	Senior Clerk Peon
12 May 2014 to 29 January 2016	6000	Senior Clerk
Total	10339688	

(Source: Cash book and statement of Accounts furnished by Bank)

Audit observed that neither the DPO had regularly attested the entries in the cash book nor the monthly reconciliation between the cash book and the bank

pass book was done. This was a serious lapse in the internal control of DPO which led to the misappropriation of government money of ₹ 1.03 crore.

The DPO confirmed the facts and stated (September 2017) that the total amount had been encashed through cheques by the ex-Cashier and a Peon by forging signature and manipulating the amounts in the cheques.

Absence of a robust check and balance system as prescribed in the rules led to such huge misappropriation of government money. Action against DPO for lapse on his part in performing his duties needs to be taken.

The matter was demi-officially referred (July 2018) to the Principal Secretary, Panchayati Raj and Drinking Water Department followed by a reminder in December 2018, reply is awaited (March 2020).

2.9 Misappropriation of fund by GP officials

Old Age Pension fund of ₹ 3.28 lakh was misappropriated by the ex-Sarpanch and the ex-PEO in Kureswar GP of Nuapada.

As per Rule 93(2) of Odisha Gram Panchayat Rules 2014, the Panchayat Executive Officer (PEO) of the Gram Panchayat (GP) was to record all transactions in the cash book on the same day on which money was received or paid. As per Rule 93 (4), the Gram Panchayat Extension Officer (GPEO) was to verify the cash book and the cash-in-hand, at least once in a month. Further, as per Rule 242 of OTC Vol-I, no money was to be drawn from the treasury unless it was required for immediate disbursement.

Scrutiny of cash books (September 2017) of Kureswar GP (under Komna Panchayat Samiti in Nuapada district) for the period 2015-17 revealed that on two occasions, the cash-in-hand was misappropriated as detailed in the table below.

Table 2.9.1: Details of transaction leading to misappropriation of funds

Date of transaction	Cash-in- hand	Dealt by ⁹²	Next date of transaction	Cash-in-hand
14 July 2015	₹ 2.48 lakh	ex-Sarpanch	14 August 2015	NIL
18 December 2015	₹ 0.80 lakh	ex-PEO	12 January 2016	NIL
Total	₹ 3.28 lakh			NIL

(Source: Cash book and Bank Pass Book of Kureswar GP)

The reason for accumulation of huge cash balances was on account of drawing in excess of requirement towards Old Age Pension. Since in both the cases, the cash balance was shown as 'NIL' in the cash book, Audit checked the bank accounts and found that the amounts were not deposited into the bank accounts. There was no voucher too in support of any payment (payment of pension) from the above cash balances. This established the fact that the said amount of ₹ 3.28 lakh had been misappropriated. Both the ex-Sarpanch and ex-PEO were responsible for such misappropriation of Government money.

-

¹⁾ Smt. Nepura Majhi, 2) MD. Sidque

It was also observed that the GPEO had not verified the cash book and cashin-hand during July 2015 to June 2017. This facilitated the ex-Sarpanch and the ex-PEO to contravene the GP Rules for maintenance of GP Accounts.

In reply the concerned Executive Officer stated that notice would be issued to the Ex-Sarpanch and Ex-PEO to recover the amount and the fact would be intimated to the BDO with request to take appropriate action.

The matter was demi-officially referred (June 2018) to the Principal Secretary, Panchayati Raj and Drinking Water Department followed by a reminder in September 2018. The reply is awaited (March 2020).

2.10 Misappropriation of ₹ 2.79 lakh in disbursement of Old Age Pension

Disbursement of Old Age Pension against deceased beneficiaries in nine Panchayat Samitis led to misappropriation of ₹ 2.79 lakh.

As per provisions of Rule 16 of Madhu Babu Pension Yojana (MBPY) Rules 2008, the Executive Officer/Extension Officer of the concerned Gram Panchayat (GP)/Panchayat Samiti (PS) shall report every case of death of beneficiary immediately after occurrence to the Block Development Officer (BDO) and the Sub-Collector concerned. As per Rule 19 of MBPY and National Social Assistance Programme (NSAP) guidelines, the annual verification of beneficiaries shall be conducted by the competent authority during 1st week of April every year. Further, as per Rule 22 of MBPY, the pension shall cease to be payable from the date of disbursement following the death of the pensioner.

Audit checked (May 2017 to February 2018) Disbursement Registers and Cash Books for the period 2014-15 to 2016-17 related to 15,497 pensioners in 19 GPs under nine PSs⁹³. It was noticed that ₹ 2.79 lakh was paid as pension and arrears of pension to 150 dead beneficiaries in 72 villages. As per Death Register maintained by Community Health Centres (CHCs), they had died one to 36 months back. The Disbursing Officers (DOs) continued to make the payments without verifying the exact date of death from CHCs. The actual date of death was confirmed by Audit from the CHCs concerned and HSY⁹⁴

Bhadrak, Bolgarh, Chilika, Kuarmunda, Kujanga, Nuagaon (Sundargah), Odgaon, Patnagarh and Sanakhemundi

Harischandra Sahayata Yojana (HSY) is a scheme of State Government in which an assistance of ₹ 1,000 to ₹ 3,000 is given to the poor and destitute for conducting the last rites of their family member and for cremation of unclaimed dead bodies

Register. The DOs made disbursement of pension after death of the pensioners, on the basis of false thumb impressions of other persons in the Acquittance Roll. The PS-wise payments of pension to deceased beneficiaries are detailed in *Appendix 2.10.1*.


The misappropriation was possible on account of non-conduct of annual verification and lack of monitoring and control over the DOs by the BDOs. Action against BDO for lapses on his part in performing his duties needs to be taken.

The matter was demi-officially referred (June 2018) to the Principal Secretary, Panchayati Raj and Drinking Water Department followed by a reminder in September 2018, reply is awaited (March 2020).

Bhubaneswar The (BIBHUDUTTA BASANTIA) Accountant General (G&SSA), Odisha

Countersigned

New Delhi The (RAJIV MEHRISHI)
Comptroller and Auditor General of India



Appendix – 1.1

(Refer paragraph 1.2)

Statement showing Audit jurisdiction of AG (General & Social Sector Audit), Odisha

Sl. No.	Departments	Autonomous Bodies ¹				
1	Odia Language Literature &Culture	Under Section 19 (2)				
2	Electronics & Information Technology	Odisha State Legal Services Authority and 30 District Legal Services Authorities				
3	Finance	Odisha Building and Other Construction Workers Welfare Board				
4	Food Supplies and Consumer Welfare	Under Section 19 (3)				
5	General Administration and Public Grievance	Cuttack Development Authority				
6	Health & Family Welfare	Berhampur Development Authority				
7	Higher Education	Bhubaneswar Development Authority				
8	Home	Puri-Konark Development Authority				
9	Housing & Urban Development	Rourkela Development Authority				
10	Information & Public Relations	Kalinganagar Development Authority				
11	Labour& Employees' State Insurance	Paradeep Development Authority				
12	Law	Talcher-Angul-Meramunduli Development Authority				
13	Panchayati Raj and Drinking Water	Samblapur Development Authority				
14	Parliamentary Affairs	Government Companies/ Corporations				
		Under Section 19 (1)				
15	Planning & Convergence	Odisha State Police Housing and Welfare Corporation Limited				
16	Public Enterprises	Odisha Civil Supplies Corporation Limited				
17	Revenue & Disaster Management	Odisha State Medical Corporation Limited				
18	Rural Development	Odisha Rural Housing& Development Corporation Limited				
19	School & Mass Education	Bhubaneswar Smart City Limited				
20	Science & Technology	Water Corporation of Odisha				
21	Social Security & Empowerment of Persons with Disabilities	Bhubaneswar Puri Transport Service Limited				
22	Sports & Youth Services	Rourkela Smart City Limited				
23	ST & SC Development, Minorities &	Western Odisha Urban Transport Service				
	Backward Classes Welfare	Limited				
24	Women & Child Development & Mission Shakti	Ganjam Urban Transport Service Limited				

_

Excluding 110 bodies/ authorities substantially financed by the State Government and audited under Section 14 and 15

Appendix 1.2 (Refer paragraph 1.5.1)

Statement showing Department-wise and year-wise break up of the outstanding IRs and Paragraphs up to June 2018

Sl. No.	Name of the Department	Upto 2	2014-	2015	-16	201	16-17	201	17-18	To	otal
	*	No. of									
		IRs	Paras								
1	Odia Language Literature Culture	26	68	3	65	9	81	9	70	47	284
2	Electronics and Information Technology	9	71	1	26	0	0	2	27	12	124
3	Finance	18	32	1	6	5	36	2	20	26	94
4	Food Supplies & Consumer Welfare	45	63	6	43	10	41	4	34	65	181
5	General Administration & Public Grievances	13	29	5	47	1	10	3	26	22	112
6	Health & Family Welfare	642	1629	27	195	56	540	40	499	765	2863
7	Higher Education	343	1596	25	317	16	159	38	340	422	2412
8	Home	69	213	12	68	22	142	41	462	144	885
9	Housing and Urban Development	315	3391	32	477	64	1038	31	346	442	5252
10	Information and Public Relations	68	204	1	17	2	14	0	0	71	235
11	Labour and Employees' State Insurance	24	85	7	63	24	142	0	0	55	290
12	Law	81	230	11	86	15	114	1	9	108	439
13	Panchayati Raj & Drinking Water	3187	12697	106	1032	102	1469	133	1388	3528	16586
14	Parliamentary Affairs	14	31	0	0	3	26	0	0	17	57
15	Planning & Convergence	55	176	1	29	6	64	7	60	69	329
16	Public Enterprises	2	5	1	9	2	11	0	0	5	25
17	Revenue & Disaster Management	1543	4006	9	188	45	542	56	680	1653	5416
18	Rural Development	217	409	14	124	18	183	4	44	253	760
19	School & Mass Education	943	2979	39	317	37	401	14	259	1033	3956

20	Science &	16	72	1	4	1	21	2	37	20	134
	Technology										
21	Social Security	5	26	0	0	1	12	10	112	16	150
	& Empowerment										
	of Persons with										
	Disabilities										
22	ST & SC	304	1233	8	95	68	818	21	287	401	2433
	Development,										
	Minorities &										
	Backward										
	Classes Welfare										
23	Sports & Youth	28	78	2	5	4	42	2	32	36	157
	Services										
24	Women & Child	671	2359	51	478	65	1414	0	0	787	4251
	Development										
	and Mission										
	Shakti										
	Total	8638	31682	363	3691	576	7320	420	4732	9997	47425

Appendix 1.3

(Refer paragraph 1.5.1)

Statement showing Analysis of outstanding paragraphs on serious irregularities

(Amount is ₹ in lakh)

Name of the department	Cases of theft/ defalcation/ misappropriation		Loss of revenue		Shortage/losses neither recovered nor written off		Total	
	Para	Amount	Para	Amount	Para	Amount	Para	Amount
Panchatati Raj &	373	16095.00	0	0	0	0	373	16095.00
Drinking Water								
ULB (Housing & Urban Development)	85	3196.00	0	0	0	0	85	3196.00
Women & Child	2	30.47	1	2.98	0	0	3	33.45
Development and Mission Shakti				2.90	·			
ST & SC Development, Minorities & Backward Classes Welfare	3	2.96	0	0	2	19.73	5	22.69
Labour& Employees' State Insurance	1	0.63	1	2321.00	0	0	2	2321.63
Rural Development	0	0	0	0	77	11586.81	77	11586.81
Food Supplies and Consumer Welfare	1	1219.07	2	1324.54	6	1499.41	9	4043.02
Social Security & Empowerment of Persons with Disabilities	3	1.97	0	0	0	0	3	1.97
Higher Education	10	125.10	4	256.50	13	5212.50	27	5594.10
School & Mass Education	16	373.21	11	1817.99	32	2012.29	59	4203.49
Health & Family Welfare	16	80.12	3	85.23	0	0	19	165.35
Housing &Urban Development	2	25.10	7	2338.41	20	5623.34	29	7986.85
Odia Language Literature &Culture	2	3.28	1	33.95	0	0	3	37.23
Electronics &Information Technology	0	0	2	1185.00	3	1354.27	5	2539.27
Finance	0	0	1	276.00	0	0	1	276.00
General Administration &Public Grievance	0	0	6	2639.98	3	769.00	9	3408.98
Home	2	1.64	16	8605.68	0	0	18	8607.32
Information & Public Relations	0	0	1	783.00	0	0	1	783.00
Law	0	0	2	191.85	0	0	2	191.85

Name of the department	defa	s of theft/ alcation/ propriation	Loss	of revenue	n recov	age/losses either vered nor itten off		Total	
	Para	Amount	Para	Amount	Para	Amount	Para	Para Amount	
Planning &Convergence	0	0	2	594.00	0	0	2	594.00	
Revenue &Disaster Management	16	345.49	72	13906.83	81	10231.17	169	24483.49	
Science& Technology	0	0	3	262.30	1	0.06	4	262.36	
	532	21500.04	135	36625.24	238	38308.58	905	96433.86	

Appendix 1.4 (Refer paragraph 1.5.2)

Statement showing non-production of records/ vouchers

No. of	No. of	Related Department	Amount involved
units	units that		(₹ in lakh)
audited	did not		
during	produce		
2017-18	vouchers		
556	13	Panchayati Raj & Drinking Water	121.09
70	0	Housing & Urban Development	0
27	0	School &Mass Education	0
59	6	Higher Education	1305.89
3	0	Sports & Youth Services	0
67	4	Health & Family Welfare	1.35
94	3	ST&SC Development, Minorities &	121.26
		Backward Classes Welfare	
38	1	Women & Child Development & Mission	0
		Shakti	
18	0	Social Security & Empowerment of Persons	0
		with Disabilities	
17	0	Labour & Employees' State Insurance	0
87	0	Rural Development	0
35	0	Food Supplies & Consumer Welfare	0
9	1	Odia Language Literature &Culture	0.60
2	0	Finance	0
4	0	General Administration & Public Grievance	0
1	0	Information & Public Relations	0
2	0	Electronics & Information Technology	0
9	0	Law	0
12	0	Planning &Convergence	0
3	0	Science &Technology	0
93	3	Revenue & Disaster Management	36.70
90	4	Home	116.00
1296	35		1702.89

Appendix – 1.5 (Refer paragraph 1.7)

Statement showing significant recommendations of PAC against which Action Taken Notes were outstanding from Departments

Year of Audit Report with para number	PAC report number and year	Name of the departments(s)	Gist of the Audit para	Recommendation of PAC
3.14 of 1996-97	16th Report (15th Assembly)/118	Home	Inadmissible payment of Special Diet Allowance.	Action should be taken against the Departmental Secretary for not furnishing required compliance note.
3.8.4 of 1985-86	16th Report (15th Assembly)/225	R&DM	Assistance to farmers for repair of damaged tube wells/pumps etc.	Undue benefit got by the banks due to delay should be recovered from them and a system should be developed for quickly compensating the identified beneficiaries.
4.9 of 2005-06 (Revenue Receipts)	16th Report (15th Assembly)/266	R&DM	Conversion of Agriculture land for non-agricultural purpose.	Department should expedite the submission of reports on cases of Bhubaneswar and Sambalpur Tahsils, and fix responsibility on the officers responsible for non-submission of required compliance.
4.10 of 2005-06 (Revenue Receipts)	16th Report (15th Assembly)/267	R&DM	Short demand of Capitalised value.	Department should immediately intimate about the realisation of Government Dues.
2.2.9 of 1988-89	16th Report (15th Assembly)/271	Science and Technology	Expenditure without provision.	Departmental action should be taken against the officer responsible for over-drawl of money for expenditure and initiate action against officers responsible for non- monitoring such cases.
3.18 of 1995-96	17 th Report (15 th Assembly)/163	Higher Education	Misappropriation and losses.	Departmental Secretary should review the cases and furnish the detailed report at the earliest.
7.11 of 1993-94	17 th Report (15 th Assembly)/304	Panchayati Raj and DW	Unfruitful expenditure on incomplete water harvesting structure.	Department should collect the information on audit objections and submit it to the committee.

Year of Audit Report with para number	PAC report number and year	Name of the departments(s)	Gist of the Audit para	Recommendation of PAC
4.14 of 1983-84	17 th Report (15 th Assembly)/310	RD	Supply of drinking water to problem villages.	Department should initiate Departmental proceeding against the concerned errant officials for not furnishing the required ATNs.
4.30 of 1990-91	17 th Report (15 th Assembly)/362	RD	Doubtful execution of work.	Action should be taken on the concerned officers for non-furnishing the report of high level enquiry or State Vigilance.
4.20 of 1991-92	17 th Report (15 th Assembly)/372	RD	Extra expenditure due to delay in finalisation of designs.	Criminal proceeding should be initiated against the concerned retired Chief Engineer, Superintending Engineer and Executive Engineer for failure to discharge their duties causing extra expenditure.
4.10.08 (b) of 1995-96	17 th Report (15 th Assembly)/417	RD	Other point of interest:- Theft or loss of materials.	Disciplinary action should be taken to punish the errant officials and to recover the Government money of ₹45.45 lakh from them.
4.12 of 1995-96	17th Report (15thAssembly) /419	RD	Extra liability on the work of HL bridge over river Luna due to wrong selection of site, survey and investigation and non-finalisation of detailed drawing and design prior to award of work.	Fix responsibility on the officers responsible for approving the said defective drawing lay out to take suitable action against them.
3.16 of 1995-96	17th Report (15th Assembly) /518	School & Mass Education	Irregular expenditure on pay and allowances due to irregular appointment of craft teachers.	Stern penal action on the then Director should be taken for not submitting the investigation report in time.
3.2 of 1996-97	17th Report (15thAssembly)/540	School & Mass Education	Advance of ₹ 3.94 crore are still outstanding against M/s Konark TV Ltd.	Take action on the officer(s) responsible for not furnishing details of agreements with M/s Konark TV Ltd. and the

Year of Audit Report with para number	PAC report number and year	Name of the departments(s)	Gist of the Audit para	Recommendation of PAC
			towards supply of colour televisions.	reasons for non-finalization of Tender towards purchase of C TVs worth ₹ 1 crore.

(Source: PAC Reports)

Appendix 2.1.1

(Refer Paragraph 2.1.5.4 (b))

Statement showing details of completed projects not utilised for intended purpose

<u>S</u>	Name of	Name of the Project	Year of	Expenditure	Date of	Remarks
No	$\mathbf{E}\mathbf{A}$		sanction	(Rs. in lakh)	completion	
1	BDO	Supply of Drinking Water Facility,	2014-15	12.00	11 August 2017	Changing room is constructed outside
	Subdega	Construction of Changing Room, Deep				boundary of stadium without any way to
						stadium. The gallery is constructed at 4 feet
		at Neheru Club Gallary Kubapada,				high above ground level of the stadium
		Kurumkel GP of Subdega				thereby obstructing the people climbing the
						-
						water and remained unutilised without
					,	electricity connection.
7	BDO	ion of Laboratory in Ne	2015-16	2.00	21 March 2017	ttory was not utilised due to
	Subdega	Higher Secondary School Gaibira,				laboratory equipment with required
		Subdega GP of SubdegaBlock				infrastructure
3	PA ITDA	Constn. of Community Centre at	2016-17	2.00	2016-17	Not utilised due to non handing over by EA
	Sundergarh	Gaidega, Bandhbahal GP, Balisankara				
		Block.				
4	R&B	Const. of VSS Stadium Gallery at	2014-15	20.00	2015-16	The approach way to the gallery was blocked
	Sambalpur	Sambalpur, Sambalpur Municipality				being filled with bushes and human faeces.
5	BDO	Completion of Class Room PS	2007-08 to	11.43	20 October	The building has not been put to use as same
	Kokasara	Mahavidyala +3 Koksara, Koksara G.P.	2015-16		2016	has not been inaugurated
		of Koksara Block				
9	BDO	Construction. Of Sulava Souchalaya at	2015-16 and	15.00	March 2017	The building has not been put to use due non
	Kokasara	Village Koksara, Koksara GP, Koksara	2016-17			finalisation of agency for running the
		Block.				Souchalaya.
7	BDO,	Construction of Addl. Class Room at +2	2016-2017	5.00	12 September	ACR not being used due to want of desk $\&$
	Sinapali	Arts College, Hatibandha, Hatibandha G.			2017	bench and availability of classroom as stated
		P., Sinapali Block.				by the college authority during JPI.
∞	BDO, Turek	Construction of Community Center at	2016-17	4.59	21 April 2017	Used for office of political party.
	ela	Turekela				
6	BDO,	Construction of Market Complex near	2016-2017	10.00	06 February	Due to non allotment of shops by Panchayat
	Birmaharajp	Jagannath Temple, Birmaharajpur (Part-I			2017	Samiti, Birmaharajpur.
				79		

S	Name of	Name of the Project	Year of	Expenditure	Date of	Remarks
Ž	$\mathbf{E}\mathbf{A}$		sanction	(Rs. in lakh)	completion	
	ur	& II)				
10	BDO,	Construction of Boundary Wall and 2014-2015	2014-2015	10.00	26 November	26 November Due to damage of AC sheet roofing and
	Birmaharajp	Birmaharajp Cycle Stand at Womens College,			2015	2015 flooring.
	ur	Birmaharajpur, Birmaharajpur Block				
11	11 BDO,	Improvement of Fabsi Tank at Village 2015-2016	2015-2016	2.00		10 June 2016 Due to want of bathing Ghat with steps and
	Tarava	Tunda, Dubla G.P., Tarva Block.				changing room for ladies.
12	BDO,	Construction of BijuKrushakBhawan at	2014-15 to	31.42	17 August 2017	31.42 17 August 2017 Due to want of compound wall and not
	Bheden	Saharatikra, Talmenda G. P. of Bheden	2017-18			conducting of any training programme.
		Block				
		Total		131.44		
Ç	,	, ,				

(Source: Records of sampled EAs)

Appendix 2.2.1

(Refer Paragraph 2.2.6)

Statement showing achievements in off-grid solar application

Program/ Project	Numbers	Capacity (MW)
Rural Electrification (Villages)	340	1.4
Irrigation projects	883	2.9
Solar pump for drinking water	8244	6.2
Roof top solar power plant	596	5.2
(Government/ public buildings)		
Street light	4016	0.3
Solar lanterns	78600	0.7
Total		16.7

(Source: Records of OREDA)

Appendix 2.4.1 (Refer Paragraph 2.4)

Statement showing 26 companies vacated the premises without clearing the dues

(in ₹)

Year	Name of the	Unit	Date of	Date of	Total	Dues	Balance
	Company		occupation	vacation	billed	cleared	dues not
					amount		cleared
2014-	BIZON	217	1 August 2014	30 September	48623	21197	27426
15	ICHWAD	221		2014	72000	20240	41741
	ISHWAR	231	1 August 2014	30 September 2014	72090	30349	41741
2016-	AIMTRONICS	215	4 December	31 December	882532	25344	857188
17			2014	2016			
	COMPUTO	235	1 July 2014	31 July 2016	878833	61396	817437
	CONNECTIX	212	1 October 2014	30 September 2016	934532	26888	907644
	DHRITI	228	1 October	30 September	907762	26119	881643
			2014	2016			
	DIFFION	214	1 July 2014	30 June 2016	931836	102713	829123
	EDDIT	206	16	15 December	882593	25345	857248
			December 2014	2016			
	GITANJALI	211	1 August	31 July 2016	879133	220416	658717
	GITTATATAL	211	2014	31 July 2010	077133	220110	030717
	INNOVADORS	219	1 July 2014	31 July 2016	1350803	43963	1306840
	INTELLECT	222	1 July 2014	31 July 2016	878698	25350	853348
	KNOWLEDGE	234	1 July 2014	30 June 2016	931675	31890	899785
	KRITI	229	1 July 2014	31 July 2016	905566	31120	874446
	MMA	233	1 August 2014	31 July 2016	949534	27375	922159
	NOVATEURS	205	1 July 2014	31 July 2016	932269	31890	900379
	PLAN	201	1 August 2014	31 July 2016	771656	27245	744411
	ROBBOTIC	223	16	31 December	936408	26880	909528
			December 2014	2016			
	SAI	210	1 August 2014	31 July 2016	791163	55244	735919
	SILICON	236	1 July 2014	30 June 2016	770912	22242	748670
	SMART	207	1 October 2014	30 September 2016	773553	87056	686497
	TECHNO	213	1 August 2014	31 August 2016	949977	107066	842911
	TIKKI	204	1 July 2014	31 July 2016	948721	188102	760619
	URI	221	1 July 2014	31 July 2016	771682	191289	580393
	VISIONEX	202	1 July 2014	31 July 2016	878833	105350	773483
	VISIONEX	203	1 July 2014	31 July 2016	932416	26890	905526

Year	Name of the Company	Unit	Date of occupation	Date of vacation	Total billed	Dues cleared	Balance dues not
	•		•		amount		cleared
2017- 18	ASICZEN	226	27 July 2015	31 July 2017	884572	79389	805183
10	ENDTOEND	Core	15 July 2014	31 August 2017	2506981	307659	2199322
		Tota	Ì		24283353	1955767	22327586

(Source: Records of OCAC)

Appendix 2.6.1

(Refer Paragraph 2.6)

Statement showing penalty recoverable due to termination of contracts and extra liability involved in re-awarding the works

Extra liability involve d	1.25		0.56	1.32	0.35	0.84
	3.84		2.32	4.08	1.73	2.99
Balance penalty/ LD recoverabl e	0.71		0.48	0.73	0.31	0.58
SD/ Miscellaneous	0.15		0.20	0.20	0.20	0.15
Liquidate d Damage leviable	0.35		0.33	0.38	0.23	0.30
Penalt y leviabl e (20 per cent of balanc e works)	0.51		0.35	0.55	0.28	0.43
Terminate d during	February 2014		September 2013	November 2013	April 2011	July 2012
Balanc e work	2.59		1.76	2.76	1.38	2.15
Value of work done	0.89		1.54	1.08	0.93	0.90
Awarde d cost	3.48		3.30	3.84	2.31	3.05
Stipulated date of completion of road work	February 2011		August 2010	July 2011	April 2009	August 2010
Nomenclature of road work/ Package No.	NH 5A to Juna Road (OR-16-108/ VIII)	Bagadia to Dashipur (OR-16-108/ VIII)	Alailao to Mahakalpada (OR-16-126)	Nankar to Dihabalarampu r (OR-16-66)	Basandara to R.N. Pur (OR-12-43(A)	Goda RD road to Ghosahara (OR-12-57)
Name of the Division	RW Division I, Kendrapar a				RW Division, Jagatsing-	pur
Σ̈́S .	1.	7.	3.	4.	5.	6.

> 0	S	∞	<u></u>	4	0		<u>∞</u>
Extra liability involve d	0.75	0.18	0.87	1.04	1.10		1.08
Re- awarde d cost of balance work	2.11	2.20	2.76	4.81	3.36		2.97
Balance penalty/ LD recoverabl e	0.34	0.59	0.59	96.0	0.58		0.56
SD/ Miscellaneou s recovery	0.18	0.05	0.30	0.21	0.25		0.12
Liquidate d Damage leviable	0.25	0.24	0.51	0.42	0.38		0.30
Penalt y leviabl e (20 per cent of balanc e	0.27	0.40	0.38	0.75	0.45		0.38
Terminate d during	August 2013	July 2012	April 2012	May 2009	October 2013		October 2014
Balanc e work	1.36	2.02	1.89	3.77	2.26		1.89
Value of work done	1.12	0.43	3.18	0.38	1.51		1.09
Awarde d cost	2.48	2.45	5.07	4.15	3.77		2.98
Stipulated date of completio n of road work	January 2011	October 2010	Novembe r 2009	March 2009	October 2011	October 2011	August 2011
Nomenclature of road work/ Package No.	Sampur to Bhagabanpur (OR-12-65)	Parahat to Katara via Baranga (OR-12-71)	Beraboi to Dhankera Road (OR-26-44(B)	RD Road to Baran (OR-26-145)	PWD Road to Ganjutola (OR-30-ADB- 13(A)	RD Road to Ganjutola (OR-30- ADB 13(B)	Khutgaon to Kerketa (OR-30- ADB 108)
Name of the Division			RW Division, Puri		RW Division, Rourkela		
Š. Š.	7.	8.	9.	10.	11.	12.	13.

	~	~				10
Extra liability involve d	0.53	0.78	1.50	0.80		12.95
Re- awarde d cost of balance work	3.65	2.51	5.00	3.71		48.04
Balance penalty/ LD recoverabl e	0.83	0.44	0.86	0.80	-0.36	9.00
SD/ Miscellaneous s recovery	0.15	0.25	0.28	0.12	98.0	3.17
Liquidate d Damage leviable	0.36	0.34	0.44	0.34	-ADB-115)	5.17
y y leviabl e (20 per cent of balanc e works)	0.62	0.35	0.70	0.58	e (OR-30	7.00
Terminate d during	October 2013	September 2013	July 2014	September 2013	Amount recovered from the contractor from other package (OR-30-ADB-115)	
Balanc e work	3.12	1.73	3.50	2.91	ictor from	35.09
Value of work done	0.48	1.71	0.87	0.47	he contra	16.58
Awarde d cost	3.60	3.44	4.37	3.38	ered from t	51.67
Stipulated date of completio n of road work	October 2011	October 2011	October 2011	October 2011	mount recove	
Nomenclature of road work/ Package No.	NH-23 to Karda (OR-30-ADB- 119)	MDR-26 to Pahadtola (OR-30- ADB 140	Sorda to Khatongtoli (OR-30-70(A)	PS Road Jamdar to Sapalata (OR-30-123)	A_1	Total
Name of the Division						
Š. Š.	14.	15.	16.	17.		

(Source: Records of test checked RW divisions)

Appendix 2.10.1 (Refer Paragraph 2.10)

Statement showing list of dead beneficiaries in 72 villages under 19 GPs of nine Panchayat Samitis who were paid Old Age Pension posthumously

5700 0069 5100 2400 2400 0081 4800 2400 6300 Amount (In₹) 7/14 to 5/16=231/15 to 5/16=17 $\frac{11}{14}$ to $\frac{7}{16} = 21$ 2/15 to 5/16 = 1611/14 to ţ of excess 2 12/15 to 9 payment (months) 5/16 = 191/16 to 8/16 = 85/16 = 68/16=8 8/15 = 8Period 1/15 1/16 1/15 Rate of 300 300 300 300 300 300 300 pension 300 300 (In ₹) 03 March 2015 Decembe 27 Novemb Decembe Date of death er 2014 January 2015 January January 2015 January 2016 August 2014 r 2014 r 2015 2016 <u>∞</u> 15 90 pensioners under GP 623 Number the Name of Surenrdra Routray - Surenrdra - Surenrdra -op--op--op-Routray Routray BD0 (Sri) the R K. Prusty & R K. Prusty & R K. Prusty & S N Tripathy S N Tripathy S N Tripathy Rabindra Ku Name of PEO -op-op--op--opф prusty (Sri) 15-16 to 16-17 of audit Period Name of Chilika Chilika Chilika Chilika Chilika Chilika Chilika Chilika Chilika P.S Name of the Baulabandha Baulabandh Baulabandh Baulabandh Baulabandh Baulabandh Baulabandh Baulabandh Baulabandh GP Name of the Baulabandha Baulabandha Baulabandha Baulabandha Baulabandha Baulabandha Baulabandha <u>Ichhapur</u> Village chhapur beneficiary, Name of the Rani Behera, W/o,S/o,D/o Sahu, Kunja Biswanath Bhagabata Purna Ch. Hemelata Parikhita Uchhab Behera, Adwait Swain, Dharam Behera, Ghadei, Pandav Nayak, Agadhu Swain, Bhima Barik, Dukhi Nimai Danei Batu Fakir Si. a m 4 S 9 ∞ 6

Amount (In ₹)	1800	1200	3300	1500	4500	0009	3300	5500	4500	009	1200
Period of excess payment (months)	$\frac{12/14}{5/15} $ to $\frac{5/15}{6} = 6$	2/15 to 5/15 =4	9/14 to $7/15 = 11$	5/15 to 7/15 = 3	5/14 to $7/15 = 15$	8/14 to $7/15 = 12$	12/14 to $10/15 = 11$	12/14 to 10/15 = 11	3/15 to $11/15 = 9$	10/16 to $11/16 = 2$	12/16 to $3/17=4$
Rate of pension (In ₹)	300	300	300	200	300	200	300	300	300	300	300
Date of death	21 Decembe r 2014	06 March 2015	16 Septemb er 2014	30 May 2015	13 June 2014	28 August 2014	11 January 2015	19 Decembe r 2014	25 March 2015	29 October 2016	20 Decembe r 2016
Number of pensioners under GP	286								594	717	
Name of the BDO (Sri)	Surendra Routray	-op-	-op-	-op-	-op-	-op-	-op-	-op-	Surenrdra Routray	S.K Jena	-op-
Name of the PEO (Sri)	Madan Mohan Sahoo	-op-	-op-	-op-	-op-	-op-	-op-	-op-	Rabindra Ku. Prusty	P.K Sahu	-op-
Period of audit	15-16 to 16-17	15-16 to 16-17	15-16 to	15-16 to	15-16 to 16-17	15-16 to	15-16 to	15-16 to 16-17	15-16 to 16-17	16-17	16-17
Name of P.S	Chilika	Chilika	Chilika	Chilika	Chilika	Chilika	Chilika	Chilika	Chilika	Nuagaon, SNG	Nuagaon, SNG
Name of the GP	Soran	Soran	Soran	Soran	Soran	Soran	Soran	Soran	Sananairi	Nuagaon	Nuagaon
Name of the Village	Mansinghpu r	Soran	Bhagabatipu r	Mansinghpu r	Soran	Soran	Mansinghpu r	Soran	Sananairi	Nuagaon	Joketa
Name of the beneficiary, W/0,S/0,D/0	Narakhari Dei, Sadhu	Bharat Patra, Sanatan	Saria Bewa, Bahuda	Baikuntha Behera(Abo ve 80 Yrs), Bhagabata	Aparna Dei, Raja	Brajabandhu Samantray (Above 80 Yrs), Kelu	Manguli Behera, Kubera	Laxmi Bewa, (Above 80 Yrs), Hari	Radha Bewa (Above 80 Yrs), Dhobi	Radha Sahoo, Lombadhar	Birsa Oram, Ram
SI. No.	10	11	12	13	14	15	16	17	18	19	20

Amount (In ₹)	006	0009	2100	1500	1200	1000	2400	2500	7500	1800	1800
Period of excess payment	2/16 to $4/16 = 3$	5/15 to $4/16 = 12$	10/15 to $4/16 = 7$	12/15 to $4/16 = 5$	4/16 to $7/16 = 4$	08/14 to $09/14 = 02$	07/ 14 to 02/15= 08	10/14 to 02/15= 05	06 /14 to 06/16 =25	07/15 to $12/15 = 06$	06/16 to 11/16= 06
Rate of pension (In ₹)	300	500	300	300	300	200	300	200	300	300	300
Date of death	15 February 2016	13 June 2015	17 October 2015	26 Decembe r 2015	16 April 2016	17 August 2014	12 August 2014	05 Novemb er 2014	04 July 2014	07 August 2015	15 June 2016
Number of pensioners	689					788					946
Name of the BDO (Sri)	Sankarsan Behera	-op-	-op-	-op-	-op-	Ashok Ku. Mohanty	-op-	-op-	-op-	-op-	Ashok Ku. Mohanty
Name of the PEO (Sri)	Dhruba Ch. Das	-op-	-op-	-op-	-op-	Pratap Ku. Mohapatra	-op-	-op-	-op-	-op-	Tanushree Das
Period of audit	15-16 to 16-17	15-16 to 16-17	15-16 to	15-16 to	15-16 to 16-17	14-15 to	14-15 to	14-15 to 16-17	14-15 to	14-15 to	14-15 to
Name of P.S	Bhadrak	Bhadrak	Bhadrak	Bhadrak	Bhadrak	Kujanga	Kujanga	Kujanga	Kujanga	Kujanga	Kujanga
Name of the GP	Kalei	Kalei	Kalei	Kalei	Kalei	Mangarajpur	Mangarajpur	Mangarajpur	Mangarajpur	Mangarajpur	Gopiakud
Name of the Village	Tankuni	Chunida	Chunida	Kalei	Balabhadrap ur	Mangarajpur	Santara	Santara	Santara	Mangarajpur	Gopiakud
Name of the beneficiary, W/o,S/o,D/o	Hadibandhu Mallick, Bhuban	Jenamani Jena,Gobinda	Malati Mahakuda, Narayan	Santilata Barik, Narayan	Pabitra Roy, Dhaneswar	Sridhar Sutar,Kusuni Sutar	Chhailo Das, Chandraman i Das	Hadibandhu Behera, Mani Behera	Bimbadhar Barik, Ghan	Bishnu Charan Parida, Balaram	Dhaneswar Dalai, Anand
SI. No.	21	22	23	24	25	26	27	28	29	30	31

Amount (In ₹)	300	300	300	300	300	500	300	300	1200	300
Period of excess payment (months)	07/15=1	07/15= 1 month	01/16= 1 month	02/16= 1 month	02/16= 1 month	12/15= 1 month	12/15= 1 month	04/16= 1 month	06/16 to $09/16=4$	01/16= 1 month
Rate of pension (In ₹)	300	300	300	300	300	200	300	300	300	300
Date of death	01 August 2015	07 August 2015	03 February 2016	08 March 2016	10 March 2016	13 January 2016	08 January 2016	10 May 2016	25 June 2016	18 January 2016
Number of pensioners under GP	1132									
Name of the BDO (Sri)	NA	NA	NA	NA	NA	NA	NA	NA	NA	NA
Name of the PEO (Sri)	NA	NA	NA	NA	NA	NA	NA	NA	NA	NA
Period of audit	14-15 to	14-15 to	14-15 to	14-15 to 16-17	14-15 to 16-17	14-15 to	14-15 to	14-15 to	14-15 to 16-17	14-15 to
Name of P.S	Sanakhe mundi	Sanakhe mundi	Sanakhe mundi	Sanakhe mundi	Sanakhe mundi	Sanakhe mundi	Sanakhe mundi	Sanakhe mundi	Sanakhe mundi	Sanakhe mundi
Name of the GP	Goutami	Goutami	Goutami	Goutami	Goutami	Goutami	Goutami	Goutami	Goutami	Goutami
Name of the Village	Deulapedi	Deulapedi	Dutia Dharampur	Goutami	Goutami	Goutami	Goutami	Goutami	Goutami	Kalarapadar a
Name of the beneficiary, W/0,S/0,D/0	Gopala Jena, Gadadhara Jena	Gola Behera, Mangala Behera	Trinath Das, Bharat Das	Indu Lenka, Ananda Lenka	Keshari Lenka, Barika Lenka	Jambu Dakua, Dandapani Dakua	Jogi Swain, Dandapani Swain	B. Maleshu Reddy, B.Gangadhar a Reddy	A. Kureshu, A.Laxman	Sulochana Maharana, Satyabadi Maharana
SI. No.	32	33	34	35	36	37	38	39	40	41

			•	•					,	
Amount	(In₹)	006	300	009	1000	1800	500	009	006	1000
Doring	of excess payment (months)	05/15 to $07/$ $15=$ 03	06/15= 1 month	05/15 to $06/15=0$	05/15 to 06/15= 02	09/15 to $02/16 = 06$	06/2015= 01	07/2015 to 08/2015= 02	10/ 15 to 12/ 15=03	11/ 15 to 12/ 15=02
Date of	pension (In ₹)	300	300	300	200	300	200	300	300	500
Date of	death	21 May 2015	01 July 2015	28 May 2015	09 June 2015	26 Septemb er 2015	03 July 2015	08 August 2015	18 October 2015	05 Decembe r 2015
Number	of pensioners under GP									
Name of the	BDO (Sri)	NA	NA	NA	NA	NA	NA	NA	NA	NA
Name of the	PEO (Sri)	NA	NA	NA	NA	NA	NA	NA	NA	NA
Dariod	of audit	14-15 to	14-15 to	14-15 to	14-15 to	14-15 to	14-15 to	14-15 to	14-15 to	14-15 to
Name of	P.S	Sanakhe mundi	Sanakhe mundi	Sanakhe mundi	Sanakhe mundi	Sanakhe mundi	Sanakhe mundi	Sanakhe mundi	Sanakhe mundi	Sanakhe mundi
Name of the	GP	Goutami	Goutami	Goutami	Goutami	Goutami	Goutami	Goutami	Goutami	Goutami
Name of the	Village	Kalarapadar a	Kalarapadar a	Padmatola	Padmatola	Bhuduki	Goutami	Goutami	Goutami	Goutami
Name of the	beneficiary, W/0,S/0,D/0	S.Sundarama Achari, S. Ananta Achari	Ulli Pradhan, Arakhita Pradhan	Narusu Pallai, Rama Pallai	Bhaiga Swain, Magata Swain	A.Ingili, A. Dandapani	Purna Badatia, Magata Badatia	Kamala Behera, Bira Behera	Kamana Sahu, Bhobani Sahu	Kirtana Jena, Bhima Jena
5	No.	42	43	44	45	46	47	48	49	50

Amount (In₹)		009	009	009	009	009	009	1200	009	009	009
Period of excess payment	(months)	08/ 14 to 09/ 14=02	03/16 to $4/15=2$	05/16 to 06/16=02	06/16 to 07/16=02	07/16 to 08/16=02	12/16 to $01/17=2$	09/16 to 12/16= 04	9/15 to $10/15 = 02$	07/16 to 08/ 16= 02	07/2016 to 08/ 2016=02
Rate of pension (In ₹)	()	300	300	300	300	300	300	300	300	300	300
Date of death		11 Septemb er 2014	11 April 2016	20 May 2016	11 July 2016	19 July 2016	04 January 2017	08 October 2016	23 Septemb er 2015	02 August 2016	11 August 2016
Number of pensioners	under GP		1016							1407	
Name of the BDO (Sri)		NA	NA	NA	NA	NA	NA	NA	NA	NA	NA
Name of the PEO (Sri)		NA	N A	NA	NA	NA	NA	NA	NA	NA	NA
Period of audit		14-15 to	14-15 to	14-15 to 16-17	14-15 to 16-17	14-15 to	14-15 to	14-15 to	14-15 to	14-15 to	14-15 to
Name of P.S		Sanakhe mundi	Sanakhe mundi	Sanakhe mundi	Sanakhe mundi	Sanakhe mundi	Sanakhe mundi	Sanakhe mundi	Sanakhe mundi	Sanakhe mundi	Sanakhe mundi
Name of the GP		Goutami	Podamari	Podamari	Podamari	Podamari	Podamari	Podamari	Podamari	Moulabhanja	Moulabhanja
Name of the Village		Goutami	Podamari	Podamari	Podamari	Podamari	Podamari	Batagada	Podamari	Ambagaon	Gumma
Name of the beneficiary, Wo.S/o.D/o	0.000	Tula Das, Ranka Das	Kanchan Badatya, Tabatia Badatya	Karuna Das, Tabatia Das	D. Amalu, D. Bharata	Bhima Gouda, Gurabaria Gouda	Khali Padhy	Suna Gouda, Bharata Gouda	Hema Pradhan, Dina Pradhan	Ujala Bhuyan, Sambaru Bhuyan	Hari Dakua, Ghana Dakua
SI. No.		51	52	53	54	55	56	57	58	59	09

Amount (In₹)	006	009	009	5100	2400	2400	18000	1500	2500	4500	3300
Period of excess (payment (months)	06/16 to 08/ 16= 03	02/16 to 03/ 16= 02	12/ 15 to 01/16= 02	04/16 to 08/17=	09/15 to 04/16= 08	09/14 to 04/15= 08	05/13 to 04/16= 36	12/14 to 04/15= 05	12/14 to 04/15= 05	12/14 to 09/15= 09	10/14 to 08/15=
Rate of pension (In ₹)	300	300	300	300	300	300	200	300	200	200	300
Date of death	22 June 2016	17 February 2016	31 Decembe r 2015	22 April 2016	30 Septemb er 2015	03 October 2014	24 May 2013	26 Decembe r 2014	16 Decembe r 2014	22 Decembe r 2014	06 Novemb er 2014
Number of pensioners under GP					986						
Name of the BDO (Sri)	NA	NA	NA	NA	Sudhakar Naik	Suraj Sadyasa & Sudhakar Naik	-op-	-op-	-op-	-do-	-do-
Name of the PEO (Sri)	NA	NA	NA	NA	Jogendra Ku. Sahoo	-op-	-op-	-op-	-op-	-op-	-op-
Period of audit	14-15 to	14-15 to	14-15 to	14-15 to	14-15 to	14-15 to	14-15 to	14-15 to	14-15 to	14-15 to	14-15 to
Name of P.S	Sanakhe mundi	Sanakhe mundi	Sanakhe mundi	Sanakhe mundi	Bolgarh	Bolgarh	Bolgarh	Bolgarh	Bolgarh	Bolgarh	Bolgarh
Name of the GP	Moulabhanja	Moulabhanja	Moulabhanja	Moulabhanja	Dabardhuap atna	Dabardhuap atna	Dabardhuap atna	Dabardhuap atna	Dabardhuap atna	Dabardhuap atna	Dabardhuap atna
Name of the Village	Gumma	Sumantapur	Sundhipalli	Tileswar	Chuda	Ghoradia	Kapasia	Kapasia	Kapasia	Rolasing	Belapadar
Name of the beneficiary, W/0,S/0,D/0	Kanchana Gouda,Kora Gouda	Kapila Gouda, Sridh ara Gouda	Dama Gouda, Banamali Gouda	Kanchana Patra,Bijuli Patra	Ananda Dash, Benu	Balabhadra Atabudhi, Bhagabati	Bela Dei, Ramakrushna	Bhagaban Baliarsingh, Bhima	Bhramara Nayak	Brahmachari Pradhan, Balunki	Budhi Jayasingh, Hadu
SI. No.	61	62	63	64	65	99	29	89	69	70	71

Amount (In ₹)	2100	1500	006	1800	2000	2500	5500	1500	1500	1500
Period A of excess () payment (months)	10/14 to 04/15= 07	- 11	02/16 to 04/16= 03	07/15 to 12/15= 06	01/16 to 04/16= 04/16= 04	12/14 to 04/15= 04	02/15 to 12/15=11	06/15 to 08/15= 03	12/14 to 04/15= 05	12/14 to 04/15= 05
Rate of pension (In ₹)	300	+		300	200	200	200	200	300	300
Date of death	30 October 2014	22 Decembe r 2015	01 March 2016	07 August 2015	03 February 2016	15 Decembe r 2014	26 February 2015	12 July 2015	22 Decembe r 2014	20 Decembe r 2014
Number of pensioners under GP										
Name of the BDO (Sri)	-op-	Sudhakar Naik	-op-	Sudhakar Naik	-op-	Suraraj Sadyasa & Sudhakar Naik	Sudhakar Naik	-op-	S. Sadyasa &S. Naik	-op-
Name of the PEO (Sri)	-op-	-op-	-op-	Jogendra Ku. Sahoo	-op-	-op-	-op-	-op-	-op-	-op-
Period of audit	14-15 to	14-15 to 16-17	14-15 to 16-17	14-15 to	14-15 to	14-15 to	14-15 to	14-15 to	14-15 to	14-15 to
Name of P.S	Bolgarh	Bolgarh	Bolgarh	Bolgarh	Bolgarh	Bolgarh	Bolgarh	Bolgarh	Bolgarh	Bolgarh
Name of the GP	Dabardhuap atna	Dabardhuap atna	Dabardhuap atna	Dabardhuap atna	Dabardhuap atna	Dabardhuap atna	Dabardhuap atna	Dabardhuap atna	Dabardhuap atna	Dabardhuap atna
Name of the Village	Dabardhuap atna	Grameswar	Rameswar	Rameswar	Dabardhuap atna	Dabardhua	Kapasia	Dabardhua	Kapasia	Gopalipada
Name of the beneficiary, W/0,S/0,D/0	Dalia Prusty, Ramachandr a	Damodar Parida, Tares war	Droupadi Subudhi, Laxmana	Gopinath Sahoo, Haluri	Hadibandhu Parida, Khetrabasi	Haribandhu Sahu, Murali	Jamuna Bewa, Banchanidhi	Kaincha Bewa, Bira Sahu	Krushna Chandra Pradhan, Jogi	Prahallad Srichandan, Mahendra Mangaraj
SI. No.	72	73	74	75	76	77	78	62	08	81

	d Amount cess (In₹)		to 1500 =05	}	to 6500	II.	to 1200	II.	to 2700	11	to 900	II.	to 5100			to 1200	II	to 600	II.	to 600	II	to 600	II		to 2700
·	e of Period sion of excess		300 12/14 to 04/15=05	,	500 08/14	08/15= 13	300 05/15	08/15=	300 08/15	04/16=	300 02/16	04/16=	300 11/15	03/17 =		300 12/16	04/1/=	300 11/16	12/16= 02	300 02/17	03/17 = 02	300 11/14	12/14=	1	300 12/14
•	Date of Rate of death pension	<u> </u>	21 Decembe	r 2015		Septemb er 2014	ay	2015		Septemb er 2015	24	February 2016		Novemb	2015		Decembe r 2016		Novemb er 2016	arch	2017		Decembe r 2014		21
•	Number of	pensioners under GP											1091												
	Name of the BDO	(Sri)	-op-		-op-		Sudhakar Naik		-op-		-op-		-op-			-op-		-op-		Sudhakar Naik		Suraj Sadyasa			Suraj Sadyasa
	Name of the PEO	(Sri)	-op-		-op-		-op-		-op-		-op-		Brahmananda	Behera		-op-		-op-		Brahmananda	Behera	-op-			-op-
	Period of audit		14-15 to		14-15 to	16-17	14-15 to	16-17	14-15 to	16-17	14-15 to	16-17	14-15 to	16-17		14-15 to	16-17	14-15 to	16-17	14-15 to	16-17	14-15 to	16-17		14-15 to
	Name of P.S		Bolgarh		Bolgarh		Bolgarh		Bolgarh		Bolgarh		Bolgarh			Bolgarh		Bolgarh		Bolgarh		Bolgarh			Bolgarh
	Name of the GP		Dabardhuap atna		Dabardhuap	atna	Dabardhuap	atna	Dabardhuap	atna	Dabardhuap	atna	Fasioda			Fasioda		Fasioda		Fasioda		Fasioda			Fasioda
	Name of the Village)	Ghoradia		Ghoradia		Grameswar		Dabardhua		Gopalipada		Bhimapada			Mandalsingh		Brundabanp	ur	Kusupalla		Tangisahi			Mandalsingh
	Name of the beneficiary,	W/o,S/o,D/o	Sabitri Dei, Udavanath		Sambari	Subudhi, Raghab	Sanatan	Naik, Krushna	Sapani Dei,	Suratha	Upendra	Jayasingh, Laxmana	Chatia	Muduli,	Manguli	Jamuna	Benera, Aintha	Nabakishore	Mohapatra, Ramanath	Nayani	Parida, Bikram	Padma	Charan Biswal	Raghunath	Palli Dei,
	S S.		82		83		84		85		98		87			88		68		06		91			92

Amount (In₹)		3300	500	300	2000	300	200	1500	300	2000	006	006	4000
Period of excess	payment (months)	07/13 to $05/14=$	08/14=1	08/14=1	03/16 to $06/16=4$	07/16=1	07/16=1	03/14 to $07/16=5$	05/14=1	05/ 14 to 02/15= 10	05/ 14 to 07/14= 3	05/ 14 to $07/14 = 3$	12/13 to 07/14= 8
of on	(In ₹)	300	200	300	200	300	200	300	300	200	300	300	200
Date of death		16 July 2013	20 August 2014	07 Septemb er 2014	26 March 2016	05 August 2016	27 July 2016	01 April 2014	09 June 2014	12 June 2014	19 May 2014	15 May 2014	13 January 2014
Number of	pensioners under GP		772					931		585			
e of the	(Sri)	Suraj Sadyasa	Dilip Ku Sahu	-op-	-op-	-op-	-op-	-op-	-op-	Amiya Ku. Sahu	-op-	-op-	-op-
e of the	(Sri)	-op-	Rabindra Behera	-op-	Prakash kr. Das	-op-	-op-	Bijay Ku. Nanda	-op-	Jayasingh Meher	-op-	-op-	-op-
Period of audit		14-15 to	14-15 to	14-15 to	14-15 to	14-15 to	14-15 to	14-15 to 16-17	14-15 to	14-15 to	14-15 to	14-15 to 16-17	14-15 to
Name of P.S		Bolgarh	Odagaon	Odagaon	Odagaon	Odagaon	Odagaon	Odagaon	Odagaon	Patnagar h	Patnagar h	Patnagar h	Patnagar h
Name of the GP		Fasioda	Godipada	Godipada	Godipada	Godipada	Godipada	Odagaon	Odagaon	Phatamunda	Phatamunda	Phatamunda	Phatamunda
Name of the Village		Kusupalla	Godipada	Godipada	Godipada	Godipada	Godipada	Odagaon	Odagaon	Pandasara	Champasara	Champasara	Bharat Bahal
Name of the beneficiary,	W/o,S/o,D/o	Satyabhama, Harihar Samantaray	Uttam Bew, Kanduri Mahapatra	Kanaka Dei, Dharmanand a	Pari Dei, Pursuram Patra	Lokanath Sahoo, Ananda	Malika Bewa, Gadadhar	Jhara Bewa, Biswanath	Satyabhama Bewa, Dasarathi	Ukia Bhitria, Krushna	Debaki Bhoi, Dayaram	Kalarsingh Dharua	Mena Sahu,Mahes war Sahu
SI. No.		93	94	95	96	26	86	66	100	101	102	103	104

Amount (In₹)	009	1200	1800	1800	4500	4000	009	2100	006	006
Period of excess payment	04/15 to $05/15=2$	08/15 to $11/15 = 04$	04/15 to $09/15 = 06$	05/15 to $10/15 = 0.06$	12/14 to 08/15= 9	01/15 to $08/15=8$	04/14 to $05/14 = 2$	01/15 to $7/15 = 7$	12/14 to $2/15 = 3$	12/16 to $2/17 = 3$
Rate of pension (In ₹)	300	300	300	300	200	200	300	300	300	300
Date of death	19 April 2015	20 August 2015	20 April 2015	01 June 2015	03 January 2015	15 January 2015	07 May 2014	03 February 2015	15 Decembe r 2014	11 January 2017
Number of pensioners	To land						671	520		
Name of the BDO (Sri)	-op-	Amiya Ku. Sahu	-op-	-op-	-op-	-op-	-op-	Ramesh Chandra Sethi	-op-	Piyush Luhar
Name of the PEO (Sri)	-op-	J Meher & Pramod Dash	Jayasingh Meher	J Meher & Pramod Dash	Jayasingh Meher	-op-	Surtamani Meher	Mikheal Lugun	-op-	-op-
Period of audit	14-15 to 16-17	14-15 to 16-17	14-15 to	14-15 to	14-15 to	14-15 to	14-15 to	14-15 to	14-15 to	14-15 to
Name of P.S	Patnagar h	Patnagar h	Patnagar h	Patnagar h	Patnagar h	Patnagar h	Patnagar h	Kuarmun da	Kuarmun da	Kuarmun da
Name of the GP	Phatamunda	Phatamunda	Phatamunda	Phatamunda	Phatamunda	Phatamunda	Larambha	Kadobahal	Kadobahal	Kadobahal
Name of the Village	Sidhimunda	Badajhula	Phatamunda	Telechapa	phatamunda	Banka bihar	Larambha	Ghogar	Kadobahal	Bilaigarh
Name of the beneficiary, W/o,S/o,D/o	Banita Parua, Lekru	Sarubali Bag,J agatram	Rukuni Tandi, Rethi	Iswar Thakur, Mahana	Kasi Marpanchi	Hadu Bariha, Gopal Bariha	Kshyana Sagar Bhue, Balaram	Alma Chhatri, Budhu Chhatri	Ambrus Dung Dung, Benjamin Dung dung	Benjamin Kujur, Phenuael Kujur
SI. No.	105	106	107	108	109	110	1111	112	113	114

Amount (In ₹)	006	006	006	009	1800	006	006	006	1200	009
Period of excess payment (months)	01/17 to $3/17 = 3$	10/15 to $12/15 = 3$	1/15 to $3/15 = 3$	6/16 to $7/16 = 2$	02/15 to $7/15 = 6$	04/14 to $6/14 = 3$	9/14 to $11/14=3$	5/15 to $7/15 = 3$	9/16 to $12/16 = 4$	11/16 to 12/16 =2
Rate of pension (In ₹)	300	300	300	300	300	300	300	300	300	300
Date of death	20 January 2017	06 Novemb er 2015	13 February 2015	02 July 2016	16 February 2015	05 May 2014	12 October 2014	12 June 2015	17 Septemb er 2016	03 Decembe r 2016
Number of pensioners under GP										
Name of the BDO (Sri)	-op-	Ramesh Chandra Sethi	-op-	-op-	-op-	Ram Chandra Soren	R. C Soren & R C Sethi	Ramesh Chandra Sethi	Piyush Luhar	-op-
Name of the PEO (Sri)	-op-	-op-	-op-	-op-	-op-	-op-	-op-	Mikhael Legun	-op-	-op-
Period of audit	14-15 to 16-17	14-15 to	14-15 to	14-15 to 16-17	14-15 to 16-17	14-15 to 16-17	14-15 to	14-15 to 16-17	14-15 to	14-15 to 16-17
Name of P.S	Kuarmun da	Kuarmun da	Kuarmun da	Kuarmun da	Kuarmun da	Kuarmun da	Kuarmun da	Kuarmun da	Kuarmun da	Kuarmun da
Name of the GP	Kadobahal	Kadobahal	Kadobahal	Kadobahal	Kadobahal	Kadobahal	Kadobahal	Kadobahal	Kadobahal	Kadobahal
Name of the Village	Kadobahal	Ghogar	Kadobahal	Ghaghari	Kadobahal	Ambadand	Bilaigarh	Ghogar	Kadobahal	Rangiadhipa
Name of the beneficiary, W/o,S/o,D/o	Birsa Lakra, sukha Lakra	Budhni Horo, Pilaar Horo	Budhu Lakra, Malar Lakra	Budhu Routia, Suknaat Routia	Chapa Xess, Bhola Xess	Ghasiri Kujur	Harman Surin, Karlos Surin	Houri Chhatri,Uku n Chhatri	Joakim Soreng, Zakias Soreng	Julia Lakra, Johan Lakra
SI. No.	115	116	117	118	119	120	121	122	123	124

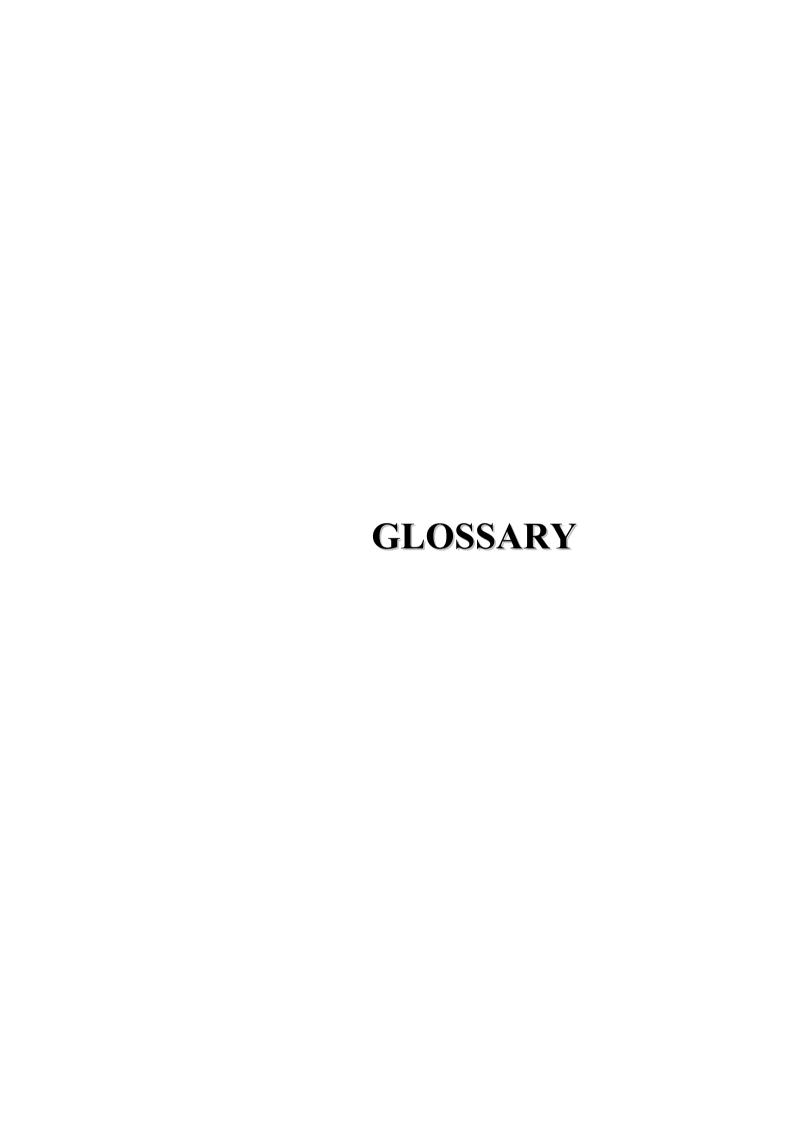
Amount (In ₹)	006	1800	006	1200	006	2700	1200	009	006	009
Period of excess payment (months)	10/15 to $12/15 = 3$	3/15 to $8/15 = 6$	10/14 to $12/14 = 3$	12/14 to $3/15 = 4$	3/15 to $5/15 = 3$	12/13 to $6/15 = 19$	3/14 to $6/14 = 4$	8/15 to $9/15 = 2$	11/14 to 1/15 = 3	2/15 to $3/15 = 2$
Rate of pension (In ₹)	300	300	300	300	300	300	300	300	300	300
Date of death	30 October 2015	19 March 2015	09 Novemb er 2014	24 Decembe r 2014	23 March 2015	02 January 2014	08 April 2014	18 August 2015	24 Novemb er 2014	04 March 2015
Number of pensioners under GP								541		
Name of the BDO (Sri)	Ramesh Chandra Sethi	-op-	-op-	-op-	-op-	Rama Chandra Soren and R C Sethi	Ram Chandra Soren	Ramesh Chandra Sethi	-op-	-op-
Name of the PEO (Sri)	-op-	-op-	-op-	-op-	-op-	-op-	-op-	Deonish Tete	-op-	-op-
Period of audit	14-15 to	14-15 to	14-15 to	14-15 to	14-15 to 16-17	14-15 to	14-15 to	14-15 to	14-15 to	14-15 to
Name of P.S	Kuarmun da	Kuarmun da	Kuarmun da	Kuarmun da	Kuarmun da	Kuarmun da	Kuarmun da	Kuarmun da	Kuarmun da	Kuarmun da
Name of the GP	Kadobahal	Kadobahal	Kadobahal	Kadobahal	Kadobahal	Kadobahal	Kadobahal	Kumjharia	Kumjharia	Kumjharia
Name of the Village	Dhuribahal	Ghuntichapa 1	Kadobahal	Ghaghari	Ghogar	Kadobahal	Kadobahal	Bhadrapur	Patuabahal	Bhadarpur
Name of the beneficiary, W/0,S/0,D/0	Kachan Kindo,Ched u Kindo	Laxmi Minz, Lomina Minz	Ludi Jadi, Loadhu Jadi	Marium Barla, Hiran Barla	Normi Barla, Rajan Barla	Peni Kindo, Bika Kindo	Raili Bage, Poru Bage	Abraham Lugun, Manmasi Lugun	Albina Kerketta, Samal Kerketta	Alma Toppo, Jaimasti Toppo
SI. No.	125	126	127	128	129	130	131	132	133	134

Amount (In ₹)	009	006	009	006	009	009	009	009	009	009
Period of excess payment (months)	5/15 to $6/15 = 2$	7/15 to $9/15 = 3$	5/14 to $6/14 = 2$	6/15 to $8/15 = 3$	3/15 to $4/15 = 2$	3/15 to $4/15 = 2$	3/15 to $4/15 = 2$	8/15 to $9/15 = 2$	3/15 to $4/15 = 2$	10/14 to $11/14 = 2$
Rate of pension (In ₹)	300	300	300	300	300	300	300	300	300	300
Date of death	20 May 2015	09 August 2015	11 June 2014	11 July 2015	28 March 2015	24 March 2015	16 March 2015	28 August 2015	19 March 2015	30 October 2014
Number of pensioners under GP										
Name of the BDO (Sri)	-op-	-op-	Ram Chandra Soren	Ramesh Chandra Sethi	-op-	-op-	-op-	-op-	-op-	-op-
Name of the PEO (Sri)	-op-	-op-	-op-	Deonish Tete	-op-	-op-	-op-	-op-	-op-	-op-
Period of audit	14-15 to 16-17	14-15 to	14-15 to	14-15 to	14-15 to 16-17	14-15 to 16-17	14-15 to	14-15 to	14-15 to	14-15 to
Name of P.S	Kuarmun da	Kuarmun da	Kuarmun da	Kuarmun da	Kuarmun da	Kuarmun da	Kuarmun da	Kuarmun da	Kuarmun da	Kuarmun da
Name of the GP	Kumjharia	Kumjharia	Kumjharia	Kumjharia	Kumjharia	Kumjharia	Kumjharia	Kumjharia	Kumjharia	Kumjharia
Name of the Village	Patuabahal	Jhitiara	Bhadarpur	Raichhapal	Khumjharia	Khumjharia	Sankarlajore	Bijabahal	Kuda Beda	Khumjharia
Name of the beneficiary, W/o,S/o,D/o	Athanas Soreng, Jirua Soreng	Baisakhu Karji, Bajhi Karji	Biachrist Soreng, Suies Soreng	Budhuni Minz, Ghatna Minz	Daud Toppo, Isak Toppo	Magi Tigga, Biru Tigga	Morsa Kandulna, Joseph Kandulna	Nanki Kachhua, Balaram Kachhua	Phul Pradhan, Aangnu Pradhun	Prabhusahay Ekka, Emanaul Ekka
SI. No.	135	136	137	138	139	140	141	142	143	144

∞
7
201
a
2
rch
5
Ę
\mathbf{z}
$\overline{}$
\boldsymbol{z}
ended
2
Z
9
-
z
ĕ
_
0
ż
the year
•
for th
for
•
for
t (G&SS) for
t (G&SS) for
t (G&SS) for
t (G&SS) for
t (G&SS) for
t (G&SS) for
oort (G&SS) for
t (G&SS) for
t (G&SS) for

		Т	ı	1	I	I	
Amount (In ₹)	009	1000	009	1000	1500	1500	279400
Period of excess payment (months)	6/15 to $7/15 = 2$	2/17 to $3/17 = 2$	3/15 to $4/15 = 2$	10/16 to $11/16 = 2$	1/14 to $5/14 = 5$	11/14 to $3/15 = 5$	
Rate of pension (In ₹)	300	200	300	200	300	300	
Date of death	19 June 2015	22 February 2017	21 March 2015	02 Novemb er 2016	16 January 2014	27 Novemb er 2014	
Number of pensioners under GP						504	15497
Name of the BDO (Sri)	-op-	Piyus Luhar	Ramesh Chandra Sethi	Piyus Luhar	Ram Chandra Soren	Ramesh Chandra Sethi	
Name of the PEO (Sri)	-op-	Ranjit Biswal	Deonish Tete	Ranjit Biswal	Deonish Tete	Parmeswar Kumbhar	
Period of audit	14-15 to	14-15 to	14-15 to	14-15 to	14-15 to	14-15 to	
Name of P.S	Kuarmun da	Kuarmun da	Kuarmun da	Kuarmun da	Kuarmun da	Kuarmun da	Total
Name of the GP	Kumjharia	Kumjharia	Kumjharia	Kumjharia	Kumjharia	Salanga- bahal	
Name of the Name of the Village GP	Bijabahal	Bhadarpur	Bhdrapur	Bhadarpur	Bhadarpur	Salanga- bahal	
Name of the beneficiary, W/0,S/0,D/0	Sabitri Lakra, Lalu Lakra	Sambari Badaik, Sukhal Badaik	Silas Tete, Maasi Prakash Tete	Sukru Badaick, Hokonulu Badaick	Susan Horo, Mialan Horo	Hari Sahu, Budh nath Sahu	
SI. No.	145	146	147	148	149	150	

(Source: Records of test-checked Gram Panchayats and Panchayat Samitis)



Glossary of abbreviations

AAP	Annual Action Plan
BDO	Block Development Officer
BMC	Bhubaneswar Municipal Corporation
BPC	Block Project Coordinator
CBI	Central Bank of India
CDP	Comprehensive Development Plan
CEO	Chief Executive Officer
CSM	M/s Cybertech Software Multimedia Limited
CWET	Centre for Wind Energy Technology
DA&FE	Director of Agriculture and Farmers Empowerment
DA&FP	Directorate of Agriculture and Food Production
DIT	Department of Information Technology
DLMC	District Level Monitoring Committee
DPMU	District Planning and Monitoring Unit
DPO	District Panchayat Officer
DPR	Detailed Project Report
E&IT	Electronics and Information Technology
EA	Executing Agency
EE	Executive Engineer
EIC	Engineer-in-Chief
GCC	General Conditions of Contract
GEDCOL	Green Energy Development Corporation Limited
GoI	Government of India
GoO	Government of Odisha
GP	Gram Panchayat
GPEO	Gram Panchayat Extension Officer
GRIDCO	Grid Corporation of Odisha Limited
HSY	Harischandra Sahayata Yojana
H&UD	Housing and Urban Development Department
ICT	Information and Communication Technology
IDCO	Odisha Industrial Infrastructure Development
	Corporation
IT	Information Tecchnology
JNNSM	Jawaharlal Nehru National Solar Mission
JPI	Joint Physical Inspection
LAO	Land Acquisition Officer
LD	Liquidated Damage
LIP	Lift Irrigation Point
MBPY	Madhu Babu Pension Yojana
MCH	Medical College & Hospital
MIP	Minor Irrigation Project
MNRE	Ministry of New Renewable Energy
MoU	Memorandum of Understanding
M/S Gayatri	M/S Gayatri Enginineering Construction and
	Consultancy Private Limited
NAPCC	National Action Plan for Climate Change
OAP	Old Age Pension

OC	Other Catagory
	Other Category
OCAC	Odisha Computer Application Centre
OCER	Odisha Electricity Regulatory Commission
OGFR	Orissa General Financial Rules
OHPC	Odisha Hydro Power Corporation Limited
OLIC	Odisha Lift Irrigation Corporation
OPDR Act	Orissa Public Demands Recovery Act
OPTCL	Odisha Power Transmission Corporation Limited
OPWD	Orissa Public Works Department
OREDA	Odisha Renewable Energy Development Agency
OREEC	Odisha Renewable Energy Empowered Committee
OTC	Orissa Treasury Code
P&C	Planning and Convergence
PAC	Public Accounts Committee
PEO	Panchayat Executive Officer
PHDMA	Poverty and Human Development Management
	Agency
PMGSY	Pradhan Mantri Gram Sadak Yojana
PMU	Programme Management Unit
PPP	Public Private Partnership
PR	Panchayati Raj
PR&DW	Panchayati Raj and Drinking Water
PS	Panchayat Samiti
R&DM	Revenue and Disaster Management
RD	Rural Development
RE	Renewable Energy
RMC	Rourkela Municipal Corporation
RPO	Renewable Purchase Obligation
RTS	Rooftop Solar
S&T	Science and Technology
SDG	Sustainable Development Goal
SECT	Selvam Educational and Charitable Trust
SEZ	Special Economic Zone
SHEP	Small Hydro Electric Project
SLA	Service Level Agreement
SPV	Solar Photo Voltaic
STPI	Software Technology Park of India
TC	Tringular Committee
UC	Utilisation Certificate
UMSPP	Ultra Mega Solar Power Project
ULB	Urban Local Body
VBCT	Vigyan Bharati Charitable Trust
WMS	Wind Monitoring Station
WODC	Western Odisha Development Council
WTE	Waste to Energy

© COMPTROLLER AND AUDITOR GENERAL OF INDIA www.saiindia.gov.in

www.agodisha.gov.in